WHERE FARMING STARTS

Product Guide 2024







FLAMAN

FLAMAN

GRAIN STORAGE & HANDLING SOLUTIONS

GRAIN BIN STORAGE	04
MERIDIAN GALVANIZED BINS	06
MERIDIAN SMOOTHWALL	80
WESTEEL MAGNUM SERIES	09
AGI NECO GRAIN DRYER	10
OAKLAND GRAIN DRYER	11
GRAIN HANDLING SYSTEMS	12
WALINGA ULTRA-VEYOR	14
AGI HUTCHINSON & SCREW CONVEYORS	15
AGI WRX & UTILITY AUGERS	16
GRAIN MONITORING	17
TRANSFER AUGERS & CONVEYORS	18
AGI X ² SERIES AUGERS	19

AGI XTA AUGERS
AGI UTX AUGERS
EDGE AGRO AUGERS
MERIDIAN AUGERS
MERIDIAN CONVEYORS
CONVEY-ALL CONVEYORS
AGI BATCO CONVEYORS
AERATION SOLUTIONS
AGI GRAIN GUARD
GATCO PRODUCTS
AUGER & BIN ACCESSORIES

GRAIN CLEANING & ANALYSIS

GRAIN ANALYSIS
CUSTOM SCREENS

20	KWIK KLEEN GRAIN CLEANERS	34
21	GCS GRAIN CLEANERS	34
22	BENCH GRAIN CLEANERS	35
23		
24	FARM IMPLEMENTS	
25	GRAIN VACS	36
26	3.1.2.1.1.1.1.1.1.1.1.1.1.1.1.1.1.1.1.1.	
28	GRAIN BAGGERS	37
29	GRAIN EXTRACTORS	38
	GRAIN BAGS & BAG ROLLER	39
30	J&M GRAIN CARTS	40
31	CONVEY-ALL SEED TENDERS	42
	HAUL ALL SEED TENDERS	44
	HAUL ALL GRAIN TRAILERS	45
	BRUNS GRAIN WAGONS	46
32	LANDOLL WEATHERPROOFER	47

KELLO-BILT DISCS

Frank Flaman Foundation

Flaman Group of Companies gives back through the Frank Flaman Foundation, which supports charities and projects locally and internationally. Flaman team members take part in development projects worldwide and are also active participants in their communities.



flaman.com/foundation

People **together**, doing what's right, **making a difference**.

33

It's not just a company you work for, it's a family you are a part of. Making things better is one of Flaman's three core values. Our family has a diverse group of people with the drive to improve their communities and we are happy to be a part of it.

Here are a few highlights:



Swan Valley Immigrant Services Winter Sled Event

48

Flaman sponsored the food and prizes and the Swan River staff, along with their families, donated their time to help with the Winter Sled Event hosted by Swan Valley Immigrant Services, an organization that welcomes and provides support to newcomers as they settle into life in a new community.

www.flaman.com

WISHEK HEAVY DISCS	49	PALLET FORKS	64	FLAT DECK TRAILERS	74
KINZE MACH TILL	50	WIRE SPOOLER	64	DUMP TRAILERS	76
BRILLION DISC RIPPER	51	FERTILIZER SPREADERS	64	ENCLOSED TRAILERS	78
RITEWAY LAND ROLLERS	52	U-DRAIN FLOOR DRAIN	65	STOCK TRAILERS	80
RITEWAY HARROWS	53	FUEL LOCK	66	SPECIALTY TRAILERS	81
SCHULTE DISC HARROW	54	DIESEL & DEF TANKS	66	SLED TRAILERS	82
DUTCH BIOSPREADER	55	FUEL TANKS	67	UTILITY TRAILERS	83
ROTARY CUTTERS	56	BUFFER VALLEY BINS	68		
SCHULTE ROCK REMOVAL	58			RENTALS	
SNOW BLOWERS	59	TOPKROP FERTILIZE	RS	AG EQUIPMENT RENTALS	84
BOX SCRAPERS & GRADERS	60	FOLIAR FERTILIZERS	69	HAY & LIVESTOCK RENTALS	86
ROTOTILLERS	61			LANDSCAPING RENTALS	87
WOOD CHIPPERS	61	HUMIC PRODUCTS	70	CONSTRUCTION RENTALS	87
AGI POST POUNDERS	62	ACF-SR BACTERIA	71		
SWATH ROLLERS & HAY RAKES	63			TRAILER RENTALS	88
BALE SPEARS & CARTS	63	TRAILERS		A DOUT HE	
BRILLION SEEDERS	64	SPRAYER & SEMI TRAILERS	72	ABOUT US	
	•			LOCATIONS & MAPS	90

JOIN OUR EXTENDED FAMILY



Donation to the Medicine Hat Women's Shelter Society

Chris delivered a cheque to the Medicine Hat Women's Shelter Society to help

those fleeing family violence and abuse build a future full of safety and hope.



Donation to the Saskatoon Interval House

Samuel and Lexxa delivered a cheque to the Saskatoon Interval House, an organization that provides safe

accommodation, support, and resources for women and children leaving domestic violence and abuse.

Flaman is a group of individuals working together as a team to reach our #1 goal of Customer Responsibility. We call ourselves an "extended family" and we all value the support, team atmosphere, autonomy, and social interaction that are key to our culture and success.

www.flaman.com/careers





STRESS FREE BIN BUYING

From the concrete pad to the monitoring systems, we can help.



SIZE	BU RANGE	HEIGHT
15'	2,300 – 5,100	19' – 37'
18'	3,400 – 9,800	20' – 49'
21'	4,800 – 13,400	21' – 50'
24'	6,300 – 17,600	21' – 51'
27'	8,000 – 22,500	22' – 52'
30'	10,000 – 28,000	23' – 53'
33'	14,900 – 39,800	24' – 54'
36'	15,000 – 40,000	25' – 55'
42'	21,000 – 56,000	26' – 56'
48'	28,000 - 73,000	28' – 58'



STIFFENED BINS

FLAT BOTTOM BINS

Commercial Series capacity up to 684,240 BU Farm Series capacity up to 73,790 BU

FEATURES

- ➤ 4" corrugated sheets
- Roof manhole
- ➤ 30° roof corrugated with 3" ribs
- Roof ladder
- Spiral staircase
- 40" filler cap remote opener
- ➤ Large walk through door, 64" x 30"

OPTIONS

- > Temperature and moisture cables
- ➤ U-Trough unload
- > Full floor aeration systems
- > Round or gooseneck vents
- > Exterior stiffeners
- > 9" bin sweep



FULL FLOOR AERATION



SPIRAL STAIRCASE



We can help you with Hopper Cones, Bucket Elevators, Cat Walks, Ladders, Custom Fabrication, Grain Cleaning, Grain Processing, and Seed Treating.

HOPPER BOTTOM BINS

Available in 15' to 27' diameter and sizes up to 17,020 BU

FEATURES

- ➤ 24" ground clearance varies by manufacturer
- ➤ 40" lid with remote
- Manholes in roof and hopper cone
- > Set up crews available

OPTIONS

- Temperature cables, moisture cables, and remote monitoring
- Aeration (straight duct, Grain Guard rocket, or Gatco crossflow)
- > Saf-T-Fill or LevALERT bin level indicator
- > Spiral staircase or ladder with safety cage
- > Steel skid foundation
- > Rack and pinion gates
- > Roof vents
- > Leg extensions



ROOF VENTS



SAFETY CAGE

HOPPER PACKAGES

SIZE	BU	HEIGHT	AUGER
1805	4,900	33' 10"	61'
1806	5,679	37' 6"	66'
2105	6,893	35' 11"	61'
2106	7,953	39' 7"	70'
2406	10,437	42' 4"	71'
2407	11,710	43' 11"	84'
2707	15,250	46'	84'
2708	17,020	49' 8"	94'

BU capacity may vary depending on cone manufacturer

OTHER SIZES AVAILABLE



CUSTOM CONCRETE FOUNDATIONS



AERATION SOLUTIONS



Available in sizes up to 56,000 bushels!



FLAT BOTTOM BINS

Available in sizes up to 56,000 bushels

FEATURES

- ➤ Heavy galvanized sheets for superior strength
- > Double bolted vertical seams
- > 30° roof slope and large bin lid
- > Exterior side wall and roof ladder
- > 3 panel walk-in door

OPTIONS

- ➤ Full floor aeration (.050 perf.)
- Welded truss supports
- ➤ 11" U-Trough unload and 7.25" bin sweep
- > Roof vents (18" rd.) and fans
- > Interior sidewall ladder
- Spiral staircase (single or dual platform)

TURN-KEY PACKAGES INCLUDE:

- Concrete pads
- > Fully assembled including options
- > Electrical hookup and site prep not included

FLAT BOTTOM BINS

SIZE	BU RANGE
15'	2,876 – 4,006
18'	4,195 – 9,893
21'	5,781 – 13,527
24'	7,643 – 17,772
27'	9,798 – 22,613
30'	12,242 – 28,069
33'	14,988 – 34,154
36'	18,044 – 40,822
42'	25,133 – 56,143


HOPPER COMBOS

SIZE	BU
18' 5 Ring	4,870
18' 6 Ring	5,684
21' 5 Ring	6,759
21' 6 Ring	7,869
24' 5 Ring	9,049
24' 6 Ring	10,498
27' 6 Ring	13,600

FULLY ASSEMBLED COMBOS

Set up on farm (18', 21' & 24')

24' cone - split bolt together or fully welded



SAFETY FIRST

Protect your family from one of the most common accident locations on the farm.

Economical Fall Arrest Safety Cables





Compatible with both smoothwall and galvanized bins. Includes 4' lanyard, fall protection harness, and rope grab.

Meridian Ladder Cage and Handrails





HOPPER COMBOS

Available in sizes up to 13,600 bushels

FEATURES

- > 35° hopper cone
- ➤ HSS Tubing legs and supports
- ➤ Heavy galvanized sheets for superior strength
- Double bolted vertical seams
- > 30° roof slope
- > Rack and pinion unload gate
- > 27" bin lid with remote opener
- > Exterior side wall and roof ladder
- Manhole and manway

OPTIONS

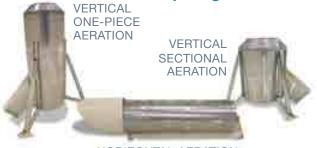
- > Double, triple, or quad skids
- Vertical or horizontal aeration
- ➤ LevAlert bin level indicator
- Spiral staircase
- > Temperature and moisture monitoring
- Aeration fan

AIRMAX AERATION

Natural air drying system

- Designed to easily retrofit your existing hopper bins
- Retro system is designed and approved for installation in steeper cones and use in high moisture grain
- ➤ Larger screen surface area maximizes the effectiveness of your drying, cooling, and aeration efforts
- Optional extra support leg increases stability in high-flow applications
- ➤ Full support legs ensure a durable, problem-free system

Decrease the chance of spoilage in the bin.



HORIZONTAL AERATION

MERIDIAN SMOOTHWALL BINS



Book with Flaman and simplify your bin buying. Leasing available.

GRAIN MAX BINS

Meridian Grain Max hopper bins offer top quality grain and seed storage at prices comparable to corrugated hopper combos.

Without bolts and ribs, the seamless interior allows for safe and easy unloading, while ensuring no seed or contaminants are trapped on walls or joints.

MODEL	BU	HEIGHT	AUGER
GM2300	2,301	26' 3"	46'
GM3000	3,264	28' 11"	51'
GM4000	4,119	33' 11"	61'
GM5000	4,973	38' 11"	71'
GM5300	5,324	35' 6"	61'
GM6400	6,405	40' 6"	71'
GM7500	7,488	45' 6"	76'

OTHER SIZES AVAILABLE

MULTI-PURPOSE BINS

These durable bins are completely pre-welded, inspected, and treated with Meridian's premium powder coating inside and out.

The premium powder coat finish allows for many years of corrosion and abrasion resistance even with fertilizer storage.

MODEL	CAPACITY	HEIGHT	AUGER
1412	69 MT	25' 3"	46'
1612	91 MT	25' 11"	46'
1615	108 MT	28' 11"	51'
1620	136 MT	33' 11"	61'
1625	165 MT	38' 11"	71'
1630	193 MT	43' 11"	71'
1820	176 MT	35' 6"	61'
1825	212 MT	40' 6"	71'

OTHER SIZES AVAILABLE

AVAILABLE OPTIONS



SKID FOUNDATION



AUGER BOOT



LADDER CAGE & HANDRAILS



GRAIN BINS

Westeel Magnum-G smoothwall bins store grain, seed, and feed safely with easy clean-out and corrosion protection.

Constructed with heavy-duty steel, a superior paint finish, and exceptional clean-out, Westeel bins are designed for optimal strength and longevity.

MODEL	BU	HEIGHT	AUGER
1208G	1,140	19.1'	36'
1412G	2,050	23.7'	41'
1612G	2,850	25.9'	46'
1616G	3,500	29.9'	51'
1620G	4,200	33.9'	61'
1624G	4,900	37.9'	61'
1628G	5,400	40.9'	71'
1630G	5,730	42.9'	71'
1632G	6,070	44.9'	71'

FERTILIZER BINS

Westeel Magnum-F smoothwall hopper bottom bins are ideal for safe, long-term storage of fertilizer, grain, and seed.

Westeel Magnum smoothwall bins are designed to provide years of trouble-free clean-out and superior protection from corrosion.

MODEL	CAPACITY	HEIGHT	AUGER
1208F	42 MT	19.1'	36'
1408F	54 MT	19.7'	36'
1412F	73 MT	23.7'	41'
1416F	92 MT	27.7'	51'
1612F	100 MT	25.9'	46'
1616F	125 MT	29.9'	51'
1620F	147 MT	33.9'	61'
1624F	170 MT	37.9'	61'
1628F	198 MT	40.9'	71'

AVAILABLE OPTIONS



LADDER CAGE & HANDRAILS



HD SKID FOUNDATION



REMOTE VENTED TOP LID



AGI NECO MIXED FLOW GRAIN DRYER

Available dryer sizes: 16', 24', and 32'

BENEFITS

- One of the most efficient dryers on the market
- Mixed flow drying process maintains the grain quality while reducing the risk of crop damage
- Even heating and cooling provides better kernel to kernel consistency
- ➤ Commander Control with Dryer Master moisture control system offers an easy-to-use touch screen navigation, tracking and graphic capabilities, and alarm and troubleshooting assistance
- Remote management from your smartphone or computer

FLEXIBLE OPERATION CAPABILITY

- Multiple options for drying include full heat, heat and cool, steeping mode, or sweating mode
- > Dual moisture control
- Moisture sensors work together to speed up or slow down your dryer based on the grain

QUIET AND EFFICIENT FANS

- Consistent, high volume air flow at lower speeds with forward curved blades
- ➤ Fans produce just 80-90 dB compared to competitors at 120 dB

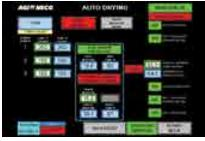
How IT WORKS Heated air travels through the column of moving grain via the internal heat ducts, making the drying process more efficient as well as conserving the quality of grain. The heated air then exits through the outer exhaust ducts.











Commander Control PLC Dryer Control System



Scan to watch!



Customer Nolan G. shares why he uses his AGI NECO grain dryer as a harvest management tool to get his crop off in good weather while ensuring grain quality.

SIZE	BU/HR
16'	674 – 1,539
24'	1,155 – 3,750
32'	2,693 – 5,001



OAKLAND DOUBLE FLOW GRAIN AND SEED DRYER

BENEFITS

- Low maintenance and clean up
- Very gentle on different grains
- Virtually no maintenance on bearings and no belts to wear out
- No screens to clean
- Switch grains without emptying the dryer
- Superior structure and workmanship
- Low profile and low noise with chaff control

ELECTRONIC AND GAS TRAIN SYSTEM

- High quality electric and electronic parts
- Easily switch between propane and natural gas
- Mechanically conveyed meaning less possible fire risk with no bridging or hot spots created





MONITOR THE DRYER FROM A SMARTPHONE OR COMPUTER



Ship Unit Anywhere

The top end of the dryer unbolts from the bottom helping you save money when shipping the unit.



Auto Shutoff

Equipped with multiple safety features to ensure safe startup and operation.



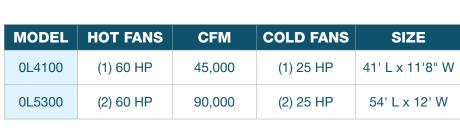
Control the Grain Depth

You have the option of controlling the grain depth on the bed.



Variable Frequency Drive

All of our motors are VFD (Variable Frequency Drive).







DESIGN & LAYOUT



SETUP & INSTALLATION



MAINTENANCE & SERVICE



GRAIN HANDLING

From start to finish.

We specialize in full solution grain handling setups, grain dryer systems, grain cleaning and processing plants, and automated bin sites.

Our team of consultants and industry experts, purchasers, service specialists, and support staff can help with any aspect of business related to your grain handling equipment including:


- Design and layout
- > Equipment and parts
- > Setup and installation
- ➤ Maintenance and service

We can provide, install, and service:

- ➤ Horizontal, incline, and overhead conveyors
- > Flow systems and accessories
- Support towers, safety structures, and catwalks



We offer all the necessary components required for grain handling systems including bucket elevators, screw conveyors, belt conveyors, incline chain conveyors, horizontal chain conveyors, and more.



SPOUTING, ELBOWS, CLAMPS, FLANGES, VALVES, AND DISTRIBUTORS



BELTING Available in 4" to 20"



SPACERS



GRIPWELL SPLICERS



DURASPLICE FASTENER



FANGED BOLTS
All bolts come with nuts


INLINE DRAG CONVEYORS



WALINGA PNEUMATIC CONVEYANCE SYSTEMS



Largest Supplier of Bucket Elevator Cups & Accessories in Western Canada





WALINGA ULTRA-VEYOR







All the working components on the ground!

WALINGA BLOWER SYSTEM

Move your grain safer and easier without elevator legs or portable augers

- ➤ Economic and affordable solution for long distance conveyance
- ➤ Gentle on product (including chickpeas)
- > Flexible system for future expansion and growth

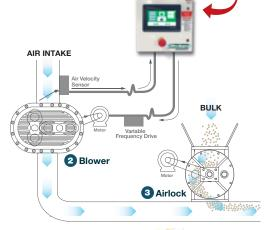
Simple and easy installation



SMART-FLO

Variable Frequency Drive Systems monitor and automatically adjust motor speeds, optimizing performance while reducing energy costs and bulk damage.





1 Smart-Flo

SUPER HARDENED SRT BLOWER

Walinga blowers are fabricated from special alloy castings that facilitate hardening. This process eliminates premature wear from abrasive dust, ensuring a much longer life.



New digital controls!

AIRLOCK PACKAGE

Designed for maximum efficiency and minimal grain damage, the housing is precision machined from a cast iron shell for unequaled performance.

MODEL	TUBING	MOTOR	CAPACITY
5510	5"	15 – 40 HP	up to 1,600 bu/hr
6614	6"	40 – 75 HP	up to 2,300 bu/hr



AGI HUTCHINSON

CHAIN & PADDLE CONVEYORS

Available in 6", 8", 10", and 12"

AGI Hutchinson Chain and Paddle conveyors are more durable, gentle on product, and require less horsepower than an auger system.

- Moves up to 10,000 BPH
- ➤ 12 gauge galvanized tube housing
- Heavy-duty winch system
- Available in electric or PTO drives









U-TROUGH SCREW CONVEYORS

Versatile, custom conveying solution

Screw conveyors can be used in multiple configurations to move a wide range of materials.

- Conveyor sizes range from 6" to 24"
- > Standard U-Trough design
- ➤ Thicker, long-lasting auger flighting
- Belt, chain, or direct drive configurations also available



AGI STATIONARY AUGERS





ELECTRIC MOTOR DRIVE



AGI WRX
Electric Drive Auger

- ➤ Lengths from 31' to 76'
- > 8" or 10" tube diameter
- ➤ 14 gauge powder coated tube

DRIVE OPTIONS

- MD Motor Drive
- ➤ EMD Electric Motor Drive
- > PTO-SD Shaft Drive
- > PTO-BD Belt Drive
- > Hydraulic Drive



UTILITY AUGERS

For semi-permanent or permanent grain handling installations

Available sizes: 4", 6", 8", 10", 13"

IDEAL USES

- ➤ At your grain bins or bulk tanks
- ➤ In drying set-ups
- Around the dairy barn
- > In feedlots
- At feed mills or elevators



WIRELESS GRAIN MONITORING

BIN-SENSE LIVE

Proactive reporting of your grain bin conditions on your smartphone

- No power requirement solar and battery powered
- > Control fans remotely from phone or computer
- > Temperature and/or moisture sensing
- ➤ Hourly grain temperature and moisture readings
- > Compatible with most existing installed cables
- Monitor grain inventory levels by yard, bin, and grain type
- Custom text or email alerts

BIN-SENSE SOLO

A low-cost solution for small to medium-sized grain bins, delivering daily grain storage information right to your mobile or desktop device.



NEW BIN-SENSE PLUS

Featuring ambient air temperature and humidity readings, Bin-Sense Plus offers automatic grain conditioning and aeration fan control for optimized grain quality.

Install, Support, and Service.

MONITORING CABLES Sense temperature and moisture of stored grain

Bin-Sense monitoring cables are designed for a variety of storage containers including flat bottom bins, hopper bottom bins, and grain elevators. Featuring an innovative swivel head, a centering flange for easy, accurate alignment, and roof bracket options for additional support.

FAN CONTROLLER Control your

The Bin-Sense fan controller lets you turn bin fans on or off, or create a timer from your desktop or mobile device. Compatible with all



single and three-phase aeration fans.



TRANSFER AUGERS & CONVEYORS



PRO GRAIN T-180

Transfer Auger

An economical solution for transferring grain.

- > 8" diameter, 10' long
- > 6.5 HP Honda motor



AGI

Low-Profile Transfer Augers

Fits easily under hopper bins and trailers.

- > 8" or 10" diameters
- ➤ 10 ¾" high
- ➤ Hydraulic, gas, or electric drive options



AGI BATCO BCX² 1515

Low-Profile Transfer Conveyor

- 10" diameter
- ➤ Move up to 6,000 BPH
- Hydraulic, gas, or electric drive options



AGI BATCO PITSTOP Portable Drive-Over Pit

Ideal for unloading semi trailers, gravity carts, and belly dump trailers.

- ▶ 1800 & 2400 Series
- Move up to 18,000 BPH
- Hydraulic, gas, or electric drive options



CONVEY-ALL

High-Capacity Transfer Conveyors

- ➤ Move up to 14,000 BPH
- ➤ 10" to 14" diameters and 12" to 22" belts
- Hydraulic, gas, or electric drive options



AGI HUTCHINSON

Drive-Over Chain Conveyor

Convenient, fast, and easy drive over and unloading.

- ➤ Low profile 8 ¾ " unit
- ➤ Move up to 8,000 BPH
- ➤ 10 HP electric drive (hydraulic also available)



AGI X² SERIES SWING AUGER

The redesigned AGI X² Series auger offers key updated features to provide fast and efficient grain transfer to your large bins.

FEATURES

- 1000 RPM reducer/reverser
- Wireless electric power swing
- Hydraulic hopper winch
- ➤ Light kit

KEY UPDATES

- Open discharge spout
- Durable boot
- Responsive steerable axles



Featuring a longer auger and a larger hopper than competitive units, the X-Tend retracting swing auger offers the convenience of being able to extend, move side-to-side, and retract, without having to move or reposition the truck, Available on 13" & 16" models.





Separate abrasion resistant (AR) boot flighting with removable shafts provides a longer lifespan and makes servicing easier.



The responsive steerable axle offers easy maneuvering around tight bin yards and corners. Optional on 13" model and standard on 16" model.

X2 10 - 10" AUGER Capacity up to 6,000 BPH

Lengths from 63' to 83' Available with Power Swing

X² 13 - 13" AUGER Capacity up to 11,000 BPH

Lengths from 74' to 114' Available with Power Swing or X-Tend

X² 16 - 16" AUGER Capacity up to 23,000 BPH

Lengths from 85' to 125' Available with Power Swing or X-Tend



The new open discharge spout provides a more efficient flow. with lower HP requirements.









Molded together for maximum strength and dependability, these double banded belts maintain speed by providing better tension with less slippage.

To ensure optimal performance, the 10" models in 46' and 51' lengths use triple banded belts.

AGI XTA TRUCK AUGER

Capacities up to 3,500 BPH (8" models) and 5,500 BPH (10" models)

Featuring a self-propelled heavy-duty mover kit with all-wheel drive, hydraulic steering, and rugged all-terrain tires, the AGI XTA is a fast and convenient solution for loading grain.

STANDARD FEATURES

- > AGI mover kit
- > Electric clutch
- Large fuel tank
- > Reversing gearbox
- ➤ Light kit

OPTIONS

- ➤ Heavy duty mover kit
- > EFI engines available



The heavy-duty, self-leveling motor mount maintains proper tension at all heights and is designed to handle high horsepower, heavy engines.



The narrow, compact design gives better access to larger diameter hopper bins and offers a sharper turning radius.



AGI UTX U-TROUGH AUGER

Capacity up to 9,000 BPH

Built to withstand harsh physical demands, the high-capacity AGI UTX features a unique U-Trough design that reduces the chance of grain damage or plugging.

STANDARD FEATURES

- Collapsible spring-loaded hopper extension
- > Reversing gearbox
- Heavy duty mover kit with joystick
- ➤ Triple groove electric clutch
- Large fuel tank
- > Hydraulic winch



HEAVY-DUTY MOVER KIT

The narrow, compact design gives better access to larger diameter hopper bins and offers a sharper turning radius.




Start and stop the auger without shutting down the engine and safely reverse the auger at all angles with the reversing gearbox.















TIER 4 HATZ TURBO DIESEL ENGINE

Eliminates the need for a separate tank of gas, provides large-capacity fuel and oil storage, and has a circulating block heater for cold weather starts.

NEW EDGE AGRO LOADING AUGER Long-lasting, easy-to-use, quiet, and efficient.

Featuring a powerful Hatz diesel engine, dynamically balanced suspended flighting, and an integrated mechanical hand clutch, Edge Agro augers are designed for durability and longevity and offer capacities up to 12,000 BPH (12") and 14,000 BPH (14").

STANDARD FEATURES

- > 12" or 14" tubes / 42' long
- 56 HP Hatz diesel engine
- Engine coolant block heater
- Mechanical hand clutch
- Dynamically balanced suspended flighting

- Hanger bearings
- Double 60H chain drive
- Hydraulic lift
- Low profile hopper design
- Heavy-duty mover kit
- Light kit



SUSPENDED FLIGHTING Innovative hanger bearings

prevent metal-on-metal wear and vibration on the bearings – increases the auger's lifespan by up to 4x, runs quiet, and is gentle on grain.



HAND CLUTCH

Allows for gradual engagement when the auger's full of grain, can handle increased torque levels, and is gentle on the auger.



MERIDIAN HEAVY-DUTY AUGER

A fast loading auger that puts safety first with it's innovative design.

The undercarriage/axle design results in better weight distribution and the self-leveling motor mount ensures consistent belt tension regardless of the height of the auger.

STANDARD FEATURES

- > 8", 10", or 12" tubes
- ➤ Lengths from 39' to 59'
- Shovel and shovel holder
- Mover kit
- Reversible gearbox
- Winter kit
- ➤ Light kit







MERIDIAN SWING AWAY AUGER

Perfect for low profile trailers and offers ample clearance in all unload applications.

Meridian's new longer and wider hopper design maximizes reach, increases handling capacities, and reduces overflow and spillage.

STANDARD FEATURES

- ➤ 10" 12", 13", or 14" tube size
- Lengths from 72' to 115'
- Remote controlled electric swing
- > Hydraulic winch
- > Poly flex downspout
- Reverser and light kit













MERIDIAN RELIABELT SWING CONVEYOR

Redefining efficiency with fast but gentle handling of your grains.

Available in lengths of 90' to 120', Meridian Reliabelt swing conveyors feature a 20" wide chevron style belt in an enclosed 10" tube.

STANDARD FEATURES

- > Collapsible intake hopper
- Heavy duty undercarriage
- > Round steel fixed spout
- ➤ 4-way hydraulic swinging hitch
- Hydraulic lift with quick couplers
- > End PTO drive
- > Electric swing mover
- > Electric winch kit
- ➤ HD light kit

OPTION

➤ 13" flexible downspout

CONVEY-ALL CONVEYORS

Truck Load and Swing Away Conveyors



CONVEY-ALL TRUCK LOAD OILSEED SERIES CONVEYOR

16" skived belt moves up to 7,900 BPH

The 1650-TL & 1658-TL Oilseed Series have been upgraded to handle canola and hemp, without sacrificing capacity.

STANDARD FEATURES

- Collapsible hopper
- Skived chevron belt
- Oilseed Series scrapers
- ➤ Full length wind guards
- Heavy duty undercarriage
- Hydraulic lift
- > Self-contained drive system
- > Heavy duty mover kit
- > Optional stainless steel ends for heavy fertilizer use



The addition of extra flashing and scrapers along the belt keeps the fine material on the belt and prevents build up.





Introducing the first battery powered ag conveyor!
The brand-new
Convey-All 1650-TL
VOLT offers up to 2.5 hours of continuous run time and can handle all the same commodities as the standard 1650-TL.

CONVEY-ALL BIN FILL CONVEYOR Remote controlled, 360° swing with an electric swing mover

Convey-All swing away conveyors are available in lengths of 90' to 120' and can move up to 12,000 BPH.

STANDARD FEATURES

- ➤ 16" or 22" tube size
- Collapsible hopper
- Full length wind guards
- ➤ Heavy duty scissor lift undercarriage
- > Hydraulic winch
- Positive pinch drive box
- ➤ Self-propelled diesel drive option also available



AGI BATCO BCX3 FIELD LOADER



AGI BATCO BELT CONVEYOR

Save time and money with a high-capacity, low maintenance swing conveyor

AGI Batco swing conveyors are available in lengths of 90' to 120' and can move up to 14,000 BPH.

STANDARD FEATURES

- > 15", 25" or 24" tube sizes
- Swing away kit
- > Hydraulic winch kit
- ➤ Electric power swing kit
- ➤ Light kit

AGI BATCO BCX3 FIELD LOADER

Move cereals, pulses, canola, and other oilseeds and fertilizers.

The redesigned Batco BCX³ field loader is equipped to handle tough jobs and confidently moves all commodities, reducing the need to have multiple portable handling solutions on your farm.

STANDARD FEATURES

- ➤ 10" tube and 15" belt
- > 33 HP Vanguard EFI engine
- > Hydraulic steering
- > Heavy duty mover kit
- Soft start electric clutch
- > 32" wide hopper
- ➤ Light kit

OPTIONS

Under mount or top mount



IBEX MOVER KIT







AGI BATCO UCX3 CONVEYOR

AGI BATCO UCX3 U-TROUGH CONVEYOR Capacity up to 12,500 BPH

The unique U-Trough shape delivers high capacities without compromising the gentle handling of your commodity.

STANDARD FEATURES

- ➤ 10" U-Trough tube and 15" belt
- ➤ 40 HP Vanguard EFI engine
- > Hydraulic steering
- > Triple belt electric clutch
- Redesigned hopper
- ➤ Light kit

IBEX MOVER KIT

- ➤ Built-in braking system
- > Better traction
- ➤ 160° turning radius
- Drop-and-go wheel move
- > Ergonomic controls

HYDRAULIC SYSTEM

IBEX MOVER KIT

ALL FARM COMMODITY SYSTEM

Both the BCX³ and UCX³ feature a belt brush, two belt scrapers. and the turbo clean wash system, designed to keep debris off your belt and make clean-out easier than ever.



TURBO CLEAN WASH SYSTEM



BELT SCRAPER





AERATION SOLUTIONS

We offer a wide range of fans, heaters, and aeration systems.



FULL CENTRIFUGAL FAN



TURBO FAN



INLINE FAN



Sizes available: 18", 24", and 28"

AERATION FANS

3 Year Warranty and CSA Approved

FULL CENTRIFUGAL FAN

3 HP - 10HP

- Suited for Grain Guard Rocket
- Maximum airflow at higher static pressures
- 20% more air flow than an in-line fan
- Call about 3 phase options



Protect your fans from the elements

GRAIN GUARD TRANSITIONS AND ADAPTERS

Easily adapt aeration fans and heaters to multiple aeration systems.







INLINE FAN

3 HP - 15 HP

- > Suited for round duct, 1/2 round systems
- Call about 3 phase options

TURBO FAN

7.5 HP

- > Suited for round duct, 1/2 round systems
- Excellent airflow at higher static pressures
- 20% more air flow than an in-line fan
- > 3 phase not available

Limited quantities of 3 HP & 5 HP turbo fans available in Alberta



Available in Alberta only







Easily move your fans from bin to bin



NEXT GENERATION ROCKET

Designed for hopper bins

Provides more air delivery to the centre of the bin where air is most difficult to move.

Internal support rings provide greater structural strength to withstand increased side loads.

GRAIN GUARD Aeration Systems



RETRO ROCKET

Retrofit existing bins

Increase fan efficiency while delivering air to the core of your bin.

This rocket system lets you quickly and easily retrofit existing hopper bottom and smoothwall bins with Grain Guard aeration.

> MAX. 5 HP FAN FOR 4' RETRO ROCKET **UP TO 5,000 BU**

> MAX. 7 HP FAN FOR 6' RETRO ROCKET **UP TO 7,000 BU**

SIZES FOR BINS UP TO 25,000 BU



An economical alternative to full floor aeration

Increases air flow and can be installed in any diameter bin.

Available in Alberta only



HIGH TEMPERATURE DOWNSTREAM HEATER

200.000 - 700.000 BTU

Increases temperature while decreasing humidity.

Available in Alberta only



BIN ANCHORS

4" x 43"

6 x 43" HD

6 x 60" HD

Secure flat bottom bins or hopper bins that are mounted on a steel floor or steel skid foundation.



STRAIGHT DUCT


Replace older corrugated pipe

18" & 24" models available that can be made to any length.

LOW TEMPERATURE DOWNSTREAM HEATERS 60,000 - 200,000 BTU

Designed to supplement natural air drying systems.

Available in Alberta only





Available at all **FLAMAN** locations

AUGER HOG Increase your auger capacity by 20–30% The only adjustable, detachable grain auger hopper for your load out grain auger that supercharges auger capacity and totally eliminates grain spitting, spraying, and overflowing.





INVENTORY CLEAROUT

Gatco CrossFlow Aeration moves air horizontally from the louvered wall columns on the bin wall to the centre of the bin where it is exhausted with a perforated grain air tube.







3 IN 1 AERATION: DRYING, COOLING & NATURAL CONVECTION ONCE FAN IS SHUT OFF



FROM HEATING

GRAINAIR TUBE

Maximize existing aeration systems by increasing airflow with an aeration booster.

- GrainAir Tube systems remove heat from your grain using natural convection
- Allows heat and moisture to escape the bin quickly
- Can be used to cool flat and hopper bottom bins, sheds, quonsets, and grain piles

VENT-A-LID

A specially designed ventilation tool

Creates ventilation at the highest point of your bin, where heat naturally wants to flow.



AUGER & BIN ACCESSORIES





Lev ALERT
Bin Level Indicator
Sidewall mount



Saf-T-Fill Bin Level Indicator



Grain Gauge Bin Level Indicator

POLY AUGER HOPPERS



Standard Auger Hopper



Big Daddy Hopper



8" and 10" Agri-Hopper



The Big Boot

DOWNSPOUTS

Poly Auger Downspouts

8" Round

10" Round

10" Oval

13" Round



No Snag Auger Downspout

Directs grain right into the bin without snagging.

10" No Snag

13" No Snag

16" No Snag

Colour varies by province



No checking, no overfilling, no plugging augers!

10" w/ alarm

13" w/ alarm

16" w/ alarm

ALARM SYSTEM INDICATES A FULL BIN



AUGER LIGHT OPTIONS





43-LITRE FUEL TANK



Organize your bin yard with magnetic bin labels. Bin labels are available for over 30 commodities. Numbers are also available.





REPLACEMENT BIN LIDS

Retrofit your older bins with a remote lid opener. One size fits all 36" bin lid.



HOPPER DROPPER Spill-Proof Canvas Hopper Bag



GRAIN ANALYSIS

Gain the advantage of knowing what your grain has to offer before sending it to market.



PERTEN AM 5200 GRAIN MOISTURE METER

Test high temperature grain straight off the dryer

Utilizing UGMA technology, the Perten AM 5200 provides an accurate and repeatable analysis regardless of temperature or crop type. This unit displays moisture, test weight, and temperature in 10 seconds (5200-A) and 25 seconds (5200-Farm).



PERTEN IM 8800 GRAIN PROTEIN TESTER

Light and compact for fast, portable grain testing

The Perten IM 8800 is a portable, near-infrared (NIR) grain analyzer designed specifically for on-farm conditions and displays moisture, protein, and oil content in just 90 seconds.

Equipped with GPS capability for protein field mapping.



PERTEN IM 9500 GRAIN PROTEIN TESTER

Commercial grain protein and moisture analyzer

Reliable, robust, and built to meet the requirements of commercial grain handling operations, the Perten IM 9500 displays moisture, protein, and oil content in less than 30 seconds.

Optional test weight module is available.



LABTRONICS 919 GRAIN MOISTURE TESTER

Portable unit designed for on-farm use

Comes as a complete kit with a digital scale, Celsius thermometer, and set of charts.

For more information about Perten products, please call our Grain Systems division located in Saskatchewan. 587.206.8356



CUSTOM SCREENS

Shipping available to anywhere in North America!



SLOTTED SCREEN

SCREEN TYPES

- Round Hole, Slotted, Double Cut Triangle
- Special Order: Wire Mesh, Stainless Steel Material, Stop Perforated, Bulk Perforated



ROUND HOLE SCREEN

WOOD & ALUMINUM FRAMES

 Bench, Clipper, Crippen, Garratt, Northland, Superior, Westrup, Cimbria, BM & M, Forever, Gjesdal, and custom built to your specifications



- ➤ 4/64 32/64 Round Hole Screen sq. ft.
- ➤ 4/64 14/64 Slotted Screen sq. ft.



DOUBLE CUT TRIANGLE BUCKWHEAT

48" WIDE SHEETS

- ➤ 4/64 32/64 Round Hole Screen sq. ft.
- ➤ 3/64 16/64 Slotted Screen sq. ft.
- Buckwheat Screen sq. ft.

HAND SIEVES

- Durable hand sieves designed for excessive use in tough environments
- ➤ Many sizes available

WOOD HAND TESTERS

- Economical hand tester kits
- Changeable screen inserts available
- Assorted kits available



Grader shells, scalper reels, and indent shells available.

SCREENS ARE AVAILABLE FOR ALMOST ANY MAKE OR MODEL CLEANER

SUGGESTED SCREEN SIZES FOR VARIOUS COMMODITIES



SPRING WHEAT Scalping: 12-14/64 round hole

• • • • • • • Sifting: 5.5-6/64 slot



DURUM WHEAT Scalping: 15-16/64 round hole
Sifting: 5.5-6/64 slot



RYE Scalping: 12-13 round hole
 Sifting: 5-5.5 slot



BARLEY Scalping: 16-18/64 round hole Scalping: 10-12/64 slot Sifting: 5.5-6/64 slot



OAT Scalping: 18-20/64 round hole
Scalping: 9-10/64 slot
Sifting: 5-6/64 slot



ESTON LENTILS Scalping: 15-16/64 round hole
Sifting: 8-10/64 round hole (fines)
Sifting: 5/64 slot (splits)



LAIRD LENTILS Sc

Scalping: 18-22/64 round hole Sifting: 12-13/64 round hole Sifting: 5/64 slot (splits)



FLAX Scalping: 3.5-4.5/64 slot or 4x14 wire mesh Sifting: 5.5/64 round hole



CANARY SEED Scalping: 5/64 slot Sifting: 4.5-5/64 round hole Sifting: 3/64 slot



PEAS Scalping: 20-24/64 round hole Sifting: 10-14/64 slot



CHICKPEAS Scalping: 26-32/64 round hole Sifting: 12-16/64 slot



SOY BEANS Scalping: 20/64 round hole Sifting: 10/64 slot



KIDNEY BEANS Scalping: 28/64 round hole
Sifting: 14/64 slot



CORN Scalping: 26-28 round hole Sifting: 16-18 round hole



ALFALFA Scalping: 4.5/64 round hole Sifting: 6x22 or 24 wire



CANOLA Scalping: 6.5-8/64 round hole
Sifting: 3-3.5/64 slot



MUSTARD Scalping: 6-8/64 round hole Sifting: 3.5-4/64 slot



HEMP Scalping: 12-14 round hole
Sifting: 5.5-6 slot

KWIK KLEEN GRAIN CLEANERS

Remove dockage and reduce the chance of overheating by pre-cleaning your grain before shipping or storing it.

FEATURES

- Used for sizing barley and removing small seeds and other dockage
- > Easily removable screens
- ➤ More than 20 screen sizes available
- > Quick and easy clean out
- ➤ Available with electric or hydraulic drive



MODEL	DIMENSIONS	NUMBER OF AUGERS	CAPACITY	DRIVE	TUBES	SCREENING AUGER
572	108" x 58"	5 x 72"	7"- 8" Auger	12–13 GPM or 5 HP	5	4"
772	108" x 72"	7 x 72"	10" Auger	14–15 GPM or 7.5 HP	7	4"

GCS GRAIN CLEANERS

Gentle, fan powered grain cleaning

FEATURES

- > No screens required
- > Simple to run
- ➤ Low energy consumption
- > Low initial cost
- ➤ Easy transition between different types of crops



GCS SCALPER

- High-capacity and cost-effective
- Removes large dockage at up to 1.000 BPH
- Comes with three screens



GCS 600 DOUBLE SHOE

- Scalps and sifts
- Two separations in one pass
- Comes with six screens



МОЕ	DEL	GCS 200	GCS 450	GCS 600 DOUBLE SHOE	GCS 750	GCS 1000	GCS 1000 SCALPER	GCS 1400	GCS 2200
Capa	acity	200 BPH	450 BPH	600 BPH	750 BPH	1,000 BPH	1,000 BPH	1,400 BPH	2,200 BPH
Mot	tor	3/4 HP	1.5 HP	1/3 HP	2 x 3 HP	2 x 1.5 HP	1/3 HP	2 x 5 HP	3 x 1.5 HP
Dimen (L x W		81"x19"x90"	94"x30"x 94"	79"x62"x68"	71"x47"x95"	94"x51"x94"	79"x56"x94"	91"x55"x95"	95"x74"x108"
Weig	ght	400 lbs	800 lbs	700 lbs	1,600 lbs	1,800 lbs	500 lbs	1,900 lbs	2,500 lbs

BENCH AIR & SCREEN GRAIN CLEANERS

CUSTOM AND SPECIALTY UNITS AVAILABLE

Gentle feeder will not damage your crops

FEATURES

- ➤ An affordable way to clean your grain
- ➤ Large cleaning deck with a gentle vibratory feeder for accurate air separation
- ➤ Low horsepower requirements
- > Designed for durability and accuracy
- > Easy to change screens

For more information about grain cleaning solutions, please call our Grain Systems division in Saskatchewan.

587.206.8356



BENCH 54108 MOBILE UNIT



BENCH MARKET



BENCH FULL SIZE



BENCH MID-SIZE



BENCH MINI

MODEL	MARKET	54108	DOUBLE SHOE	FULL SIZE	MID SIZE	MINI
Capacity	1,500 BPH dockage removal	500 BPH for wheat	500 BPH for cereals	300 BPH for cereals	100 BPH for cereals	30 BPH for cereals
Screen Size	54" x 36" (6)	54" x 36" (9)	54" x 36" (12)	54" x 36" (6)	36" x 54" (2)	27" x 36" (2)
Deck Size	54" x 108"	54" x 108"	54" x 72"	54" X 72"	36" x 54"	27" x 36"
Horsepower	5 HP on Fan 2 HP on Shoe	7.5 HP on Fan 3 HP on Shoe	10 HP on Fan 3 HP on Shoe	5 HP on Fan 2 HP on Shoe	3 HP on Fan 1 HP on Shoe	2 HP on Fan 1/2 HP on Shoe
Width	Please call	Please call	8' 1"	6' 8"	4'	3'
Height	Please call	Please call	8'	5' 6"	4' 10"	4'
Weight	Please call	Please call	4,500 lbs	2,400 lbs	1,780 lbs	580 lbs

AGI GRAIN VACS

Quiet, fast, and easy to use.



MODEL	VRX
Capacity	6,000 BPH
HP	85
Weight	2,950 lbs



MODEL	VR12
Capacity	10,000 BPH
HP	130
Weight	3,300 lbs

AGI VRX & VR12 GRAIN VACS

Sets the standard in efficiency, speed, and durability.

By utilizing VR technology, these machines are able to get more capacity, while reducing noise, debris, and maintenance time.

STANDARD FEATURES

- Drive shaft mounted on the outside for easy access
- Leak-proof cleanout doors can be opened without tools
- ➤ Fan lasts 25% longer than previous models
- Air throttle can manually adjust the suction to suit grain type
- > Spring-loaded two flap air lock
- Chrome augers for increased durability and ¼" thick springloaded chrome flighting
- Self-contained gearbox



OPTIONAL VRX DUST COLLECTOR

Don't let a little dust get in your way of moving grain.

The optional VRX dust collector is easy to attach and gives you flexibility to collect or direct the debris.

WALINGA GRAIN VACS

Designed for maximum performance.



MODEL	6614 DLX
Capacity	3,200 BPH
HP	110 to 130
Weight	3,014 lbs



The state of the s			
MODEL	7614 DLX		
Capacity	5,000 BPH		
HP	130 to 150		
Weight	3,302 lbs		

WALINGA AGRI-VACS

Gives one person total grain-handling capability

Walinga DLX models offer additional wear protection with pre-cleaner and a rhino lined receiver tank and boom cyclone.

STANDARD FEATURES

- ➤ 6" and 7" PTO models
- > Self-contained hydraulics
- Super hardened positive displacement blower
- > Hose carrier
- ➤ Hydraulic boom rotation
- Hydraulic boom lift/lower
- Stainless steel hoses
- > Rubber clean-up line
- Suction nozzle
- Dual inlets and fenders



3510 GAS
Portable Self-Contained
Clean Up Model

Features: 26.5 HP EFI engine, forklift pocket, portable steel discharge line, pneumatic tires, cleanup line, and nozzle.

PRO GRAIN EQUIPMENT BAGGERS

Store as much grain as you want for just pennies a bushel.



PRO GRAIN B-1610 Bag up to 24,000 BPH

Featuring a 16" auger, the Pro Grain B-1610 has the capability of bagging up to 24,000 bushels per hour. This 10' bagger offers two loading options: a hopper or an auger/conveyor inlet.

PRO GRAIN B-2010H

Bag bushels in a blink

The B-2010H is a 10' bagger with a hopper only option. The 20" auger allows for quick unloading of grain bags up to 32,000 bushels per hour.

OPTIONAL ROLL TARP
AVAILABLE ON BOTH MODELS

Pro Grain baggers are an efficient and affordable alternative to hopper bin storage.

STANDARD FEATURES

- ➤ Electric bag winch
- Brake pressure gauge
- Electric actuators
- Safety stairs and platform
- Control panel and hand wheel
- ➤ All-terrain tires

LOADING OPTIONS

- > 8' x 8' big mouth loading hopper
- ➤ Telescoping swing drive 14" transfer auger
- ➤ Telescoping swing drive, 24" conveyor



PRO GRAIN T-1425 TRANSFER AUGER

Works hand in hand with your grain bagger

An economical and efficient solution for transferring grain at up to 11,500 BPH.

- ➤ 14" diameter, 25' long
- > 22 GPM @ 2200 PSI
- > Hydraulic mover kit



GRAIN EXTRACTORS

TRIDEKON GRAIN BOSS EXTRACTOR

Move up to 300 bushels per minute in all terrain, including mud and snow.

The Tridekon Grain Boss increases productivity, maximizes efficiency, and minimizes downtime.

FEATURES

- > 360° rotating unload auger
- > Pull through roller design
- > Steerable drive wheels
- > Quick set up and clean up
- > 120 HP required
- ➤ 6 GPM @ 2000 PSI



STEERABLE REAR WHEELS



360° ROTATING AUGER



DIRECT DRIVE



12' BAG EXTENSION

PRO GRAIN E-1610 EXTRACTOR

Move up to 10,500 BPH

The Pro Grain extractor delivers fast, dependable, and efficient grain transfer from your grain bags to your transport truck.

FEATURES

- ➤ 16" auger
- > Hydraulic flow controls
- > 9" cross auger with continuous flighting
- > 80 HP required
- ➤ 15 GPM @ 2,200 PSI
- ➤ 2 year limited warranty



HYDRAULIC FLOW CONTROLS



ADJUSTABLE SPOUT



9" CROSS AUGER



TRANSPORT LOCK



GRAIN BAGS



POPULAR SIZES		
BAG SIZE	BU	
9 x 300	12,000	
10 x 300	15,000	
10 x 400	20,000	
10 x 500	25,000	
12 x 500	38,000	

Other sizes available by special order

AGFLEX BAGS

7 layers of prime polymer

- > 50% greater tear and puncture strength
- ➤ All-weather design: field tested and proven for use in North America's harsh winter climate as well as high heat situations
- ➤ 40% more resistant to "slumping"
- ➤ Guaranteed to withstand 24 months of ultraviolet exposure under normal circumstances
- Improved oxygen-limiting properties to protect silage and grains from spoilage

UP NORTH BAGS

Ideal for colder temperatures

- ➤ Store high-moisture grain long term, or short term before drying
- ➤ Made with superior resins and resin formulations
- > 2x more resistant to punctures (hail damage)
- 3x more resistant to tears (pliable in cold weather)



PRO GRAIN BAG ROLLER
Clean up used grain bags with ease

Featuring a hydraulic spear, high torque hydraulic drive motor, and hydraulic bale kick, the **Pro Grain R-5** rolls used grain bags into recycle-ready bales.

PRO GRAIN R-5 BAG ROLLER







Reduce compaction with a J&M tracked cart. Track options are now also available for mid-sized grain carts.



J&M IFARM™ BY AGRIMATICS™

A single device plugs in to load cell junction box and via Bluetooth communicates scale info to either your cell phone or tablet.

32 SERIES

X-Tended Reach Dual Auger Grain Carts

This high-capacity cart combines all the advantages of a front-folding, single auger design with the low profile of a dual auger grain cart.

MODEL	BU	UNLOAD TIME	AUGER SIZE
1432-22S	1,450	2.0 min	22"
2032-22	2,050	2.0 min	22"

* Bushel capacity measured with #2 corn at 15% moisture content ** Time varies with RPM and moisture content of grain



STORAGE POSITION



FIELD POSITION



UNLOAD POSITION



12 & 22 SERIES

X-Tended Reach J&M Grain Carts

The rigid upper auger has been extended for even greater outward, upward, and forward reach, all while folding diagonally along the front of the cart for compact storage.

MODEL	BU	UNLOAD TIME	AUGER SIZE
812-18S	875	1.8 min	18"
1012-20S	1,025	1.8 min	20"
1112-20S	1,150	1.9 min	20"
1222-20S	1,225	2.0 min	20"
1412-20S	1,375	2.3 min	20"
1522-20S	1,500	2.5 min	20"
1522-20T	1,500	2.5 min	20"

^{*} Bushel capacity measured with #2 corn at 15% moisture content ** Time varies with RPM and moisture content of grain

RIGHT-SIDE AUGER

X-Tended Reach Grain Cart

With the same features as the 12 Series X-tended reach models, the right-side auger design further increases operator visibility and unloading efficiency.

- Monitors, controls, and auger are all located on the right side of your tractor
- Reduce waste and increase safety in the field
- Available with either tires or tracks





TELESCOPING CONTROL SPOUT

Extends in the outward position to maximize side reach and retracts when unloading in the downward position to maximize unloading height.





CONVEY-ALL SEED TENDERS







CONVEY-ALL CST-1550 COMMERCIAL SEED TENDER

Take your seeding to the next level

The high-capacity Convey-All CST-1550 is designed to transport seed and fertilizer simultaneously without damage or cross-contamination and unloads at a rate of 2 tons per minute.

STANDARD FEATURES

- > Capacity of 1,250 bushels
- > 6 compartments with roll tarp
- > Stainless steel conveyor, slopes, and gate
- > Self-contained hydraulics
- External ladders
- ➤ Tri-axle air ride trailer
- > Wireless remote



TIER 4 KUBOTA DIESEL ENGINE



OPTIONAL SCALE KIT AVAILABLE



CONVEY-ALL SEED CARTS

CONVEY-ALL CST-1545 COMMERCIAL SEED CART

High-volume seeding solution

Working with your existing conveyor, the Convey-All CSC-1545 seed cart features a side-drop chute system with stainless steel slopes and gates for quick, effortless unloading.

STANDARD FEATURES

- ➤ Capacity of 1,250 bushels
- ➤ 6 compartments with roll tarp
- > Stainless steel slopes and gates
- > Side drop chutes
- External ladder
- > 2 sight glasses per compartment
- ➤ Tri-axle air ride trailer



OPTIONAL ELECTRIC GATE CONTROLS



OPTIONAL REMOTE CONTROL





WITH ROLL TARP





HAUL ALL SEED TENDERS



40' TRIDEM CHASSIS TRAILER





HAUL ALL INDUSTRIES SIDE DRAW SEED TENDER

Improve your seeding efficiency

A versatile and economical solution for bringing seed and fertilizer to the field in the spring and hauling your harvest back to the bins in the fall.

STANDARD FEATURES

- > 4 hoppers
- Capacity of 1,260 bushels
- 40' tri-axle trailer
- Side draw chutes
- View glasses
- Manual roll tarp
- Ladders
- Crank handles

OPTIONS

- Electric gate kit
- Remote control
- Electric tarp
- Stainless steel gates and chute
- > Epoxy paint coating
- ➤ LED lights package
- Mud flap/fenders package
- Aluminum rims
- Rock guard protection
- Catwalk



HAUL ALL GRAIN TRAILERS

NEW HAUL ALL INDUSTRIES 45' TRIDEM GRAIN TRAILER

Built for heavy-duty work on the farm

Tough, easy to operate, and field ready. The Haul All GT45 tri-axle grain trailer is loaded with features for rugged work on the farm.

STANDARD FEATURES

- > 33° front and rear hopper slopes
- ➤ 16" x 23" gate with 24" clearance
- ➤ Angled gate cranks
- ➤ Aluminum ladders, catwalks, and inner steps
- > 24.5 steel rims and tires
- > Full coverage mudflaps
- Interior epoxy paint for corrosion resistance
- > Rock guard
- > Sight glass windows
- > Air ride suspension
- ➤ LED light package

TRAILER MODEL ALSO

OPTIONS

- > Electric roll tarp
- Side chutes
- > Electric gate controls



- Dual side cranks
- > Aluminum rims










An economical solution for moving grain.



OPTIONAL TWO COMPARTMENT DIVIDER AVAILABLE ON BOTH THE 400 AND 600 BUSHEL MODELS



Superior quality Michel's Industries roll-up tarps are installed on all of our farm wagons.

BRUNS GRAVITY WAGON Quality Canadian-made gravity bins

Bruns grain wagons are made to high-quality standards and come with many features that make them versatile, durable, and easy to use.

FEATURES

- > 12 ton or 20 ton running gear
- > Double sight windows
- > Small door for easy access
- > Interior bin ladder
- Roll-up tarp
- > Easy climb external ladder
- > Powder coated paint

OPTIONS

- Available with scales
- ➤ LED lights
- > Double compartment with centre divider
- Spring balancer



NEW

LANDOLL WEATHERPROOFER

Break up soil compaction and give your seed room to breathe, absorb, and grow.

Featuring a combination of parabolic auto-reset shanks, tandem disc gangs, and a 3-bar tine and chopper reel, the new Landoll Weatherproofer improves soil tilth, accelerates residue breakdown, and maximizes water absorption in a single pass.

FEATURES

- ➤ Available widths from 12' to 26'
- Fixed disc gangs
- Single-point depth control
- ➤ Auto-reset shanks
- > 3-bar tine and chopper reel combo
- > Adjustable front gauges
- > Self-leveling hitch
- ➤ Heavy-duty scrapers
- Walking tandems
- Safety chain
- Safety warning lights









KELLO-BILT DISCS

Hard News for Hard Soil





MODEL 225 OFFSET DISC



MODEL 275 & 325 HEAVY OFFSET DISCS AVAILABLE



MODEL 225 TANDEM DISC

KELLO-BILT DISCS

Kello-Bilt. Flaman-Priced. Field Ready.

Available cutting widths range from 10' to 16' (offset discs) and 23' to 38' (tandem discs).

BENEFITS

- Heavy duty construction withstands acres of rough use
- Oil bath bearings feature back-to-back tapered roller bearings
- Durable, welded steel spacer spools that won't shatter or compress
- Gang shafts and end washers made of high carbon steel to eliminate stretch or premature failure
- ➤ Bearing standards and wear plates are built from 3/8" rectangular tubing for greater support and longevity
- Gang bar is fabricated as a single piece for maximum stability
- Heavy duty construction withstands acres of rough use
- Made in Canada



Kello-Bilt discs come standard with notched disc blades



Optional wavy disc blades



Ideal for plowing down heavy residues and breaking up the compaction layers in your field

WISHEK HEAVY DISCS

The heaviest weight-per-blade in the agricultural industry.





Wishek discs come standard with smooth blades



Optional notched disc blades

WISHEK BREAKING DISCS

10' to 38' widths available

Cutting widths range from 10' to 38'. You can also choose from various scraper options that are best suited for your field conditions.

STANDARD FEATURES

- > 30" smooth blades
- Spool and bearing scrapers
- > Hydraulic leveler
- Single-point depth control
- Offset from 10' to 18'
- > Tandem from 22' to 38'

842N OFFSET & 842NT TANDEM MODELS

- > Spring cushioned gangs
- ➤ 11" blade spacing
- Truck tires
- Approximately 1,000 lbs/ft

Special Order

MODEL Y2000

From its massive frame to its 36" blades, the Y2000 disc is designed to withstand the tough conditions of the construction industry.





These heavy-duty machines work in almost all soil conditions and crop residue.



Maintenance-free doublesealed bearings, carbide roller scrapers, composite bushings, and oversized pins provide many acres of low maintenance operation.



DOUBLE-SEALED BEARINGS



COMPOSITE BUSHINGS



OVERSIZED PINS

KINZE MACH TILL 20' to 41' widths available

The Kinze Mach Till is a heavy-duty, low maintenance high-speed disc that prepares seed beds in the spring and incorporates residue in the fall.

STANDARD FEATURES

- Available sizes from 20' to 41'
- > 22' double-V disc blades
- Rubber packers with Maxlite scrapers
- Right and left hand gauge wheels

BENEFITS

- Operates at high speeds without creating compaction
- Covers up to 60 acres per hour for improved productivity
- Nutrient cycling, improved water infiltration, and reduced erosion
- Narrow machine width for safe and easy transport from field to field
- One tool for spring and fall

Disc depth is hydraulically controlled by rear rollers or transport tires.



LARGE FLOTATION TIRES



RUBBER ROLLERS WITH HD SCRAPERS



TRANSPORT LIGHT KIT & HYDRAULIC HITCH JACK



BRILLION DISC RIPPER

Available with 5 to 16 shanks

Built to handle the stresses of deep ripping in hard, compacted soil, Brillion disc rippers effectively shatter hardpan, improve moisture retention, and enhance root development.

STANDARD FEATURES

- > Straight leg or parabolic shanks
- ➤ Hydraulic or spring auto-reset
- ➤ Deep ripping up to 20"
- > 22" pre-cut smooth coulter blades
- > Tow caddy for easy transport
- ➤ Heavy-duty steel frame
- ➤ LED warning lights



PARABOLIC SHANKS WITH HYDRAULIC TRIP

STRAIGHT LEG SHANKS WITH SPRING TRIP







RITEWAY LAND ROLLERS

The heaviest rollers on the market.



F-3 SERIES 3 Section Roller

32' to 52' widths 17,640 to 24,400 lbs F3-NT narrow transport model available (12') Heavy roller option

F-5 SERIES 5 Section Roller

46' to 84' widths 23,000 to 40,320 lbs Wing tire bar

Heavy roller option

F-7 SERIES 7 Section Roller

65' to 89' widths 32,500 to 41,190 lbs Wing tire bar

RITEWAY LAND ROLLERS Large 42" diameter drum

Riteway land rollers apply uniform weight and consistent surface contact across your field, providing even germination, faster spraying, robust crops, and a trouble-free harvest.

STANDARD FEATURES

- > 32' to 89' widths available
- > Forward unfolding system
- > Taper lock replaceable drum shaft
- ➤ Auto-fold hydraulic wing lock
- ➤ Heavy-duty frame
- > Safety chains and light package
- ➤ 14' transport width

HEAVY ROLLER OPTION

Comes standard up to 62'

- > 17.5 tire upgrade
- > 5/8" drum thickness



LARGE DIAMETER DRUMS



The forward unfolding system goes from transport mode to field mode in minutes.



The shorter drum sections float independently, ensuring you roll every inch of your land evenly.



RITEWAY HARROWS

Clear the way for worry-free seeding

Spread and break up trash and residue, while raking and leveling the ground to provide optimal seeding conditions.

STANDARD FEATURES

- ➤ Hydraulically controlled tine angle
- ➤ High wear tines
- ➤ Auto-fold hydraulic pivot wheel
- ➤ Parallel linkage system (5 & 7-bar)
- > Solid pull draft arm
- > Adjustable hitch height
- ➤ Heavy-duty frame
- > Safety chains and light package

OPTIONS

Valmar applicators



7-BAR HARROW



5-BAR HEAVY HARROW



ROTARY HARROW

7200 SERIES7-Bar Mid Harrow

58' to 82' wide 14' 9" transport width 1/2" x 24" tines with high wear tips

8200 SERIES 5-Bar Heavy Harrow

55' to 90' widths 14' 7" transport width 9/16" or 5/8" x 28" tines with high wear tips

8200-NT SERIES Narrow Transport

40' to 73' widths 9' 2" transport width

RH 9200 SERIES Rotary Harrow

22' to 75' wide 13' 8" transport width 3/4" x 18" interlocking, quick adjustment tines





MODEL	DHX-360	DHX-600
Working Width	36'	60'
Weight	25,000 lbs	32,000 lbs
Number of Sections	3	5
Size of Discs	18"	18"
Disc Spacing	7.2"	7.2"
Disc Angle	4° fixed	4° fixed
Harrow Tines	5/8" x 26"	5/8" x 26"



The steerable wing wheels allow the DHX to easily go in or out of transport mode.

SCHULTE SOILSTAR DISC HARROW Heavy-duty, all-inclusive field prep

Help manage increased straw residue, quicken soil warming, and increase water penetration. The Schulte DHX is the evolution of the heavy harrow, providing the next level of performance for post harvest and pre-seeding.

STANDARD FEATURES

- > Double row of way coulter discs
- > Five bar heavy harrow
- ➤ Hydraulic lock for wing tension links
- Single point depth control
- > Steerable wing wheels





Featuring a **double row of wavy coulters** followed by a **five bar heavy harrow** to efficiently chop straw and mix residue with the ground while spreading and leveling.



Longer, well balanced hitch provides tighter turning radius in corrals and restricted spaces.

Dutch Industries Ltd.
designed a manure
spreader addressing
producer's biggest
challenges: affordability,
load capacity, ease
of use, maintenance,
maneuverability, spread
consistency, and
uniformity.

DUTCH INDUSTRIES BIOSPREADER PTX

Engineered for any size operation

The Biospreader PTX is built with hardened steel to prevent sagging and deformity over extended use. The three adjustable paddles at the bottom of each beater allow large objects to pass through without permanent damage to the beater flighting.

STANDARD FEATURES

- ➤ 1000 PTO
- > Tandem axles
- > Side extensions
- ➤ Light kit



EASIER LOADING

Lower profile creates a

reduced loading height and

allows for skid steer loading.

12-21 ton achievable with the addition or removal of side extensions.



SMOOTHER RIDE Rugged tandem walking beam axle delivers smoother ride, less compaction, and better flotation over tough terrain.

MODEL	7020 PTX	8020 PTX
Capacity (Bushels)	434 BU	540 BU
Capacity (Cubic ft.)	540 ft ³	672 ft ³
Axles	Tandem	Tandem
Length	325"	355"
Width	127"	128"
Loading Height	76"	79"
HP Requirements	150 HP	200 HP



HEAVY DUTY
Heavier gauge steel and
robust construction for more
durability.



SCHULTE ROTARY CUTTERS

COMMERCIAL SERIES

XH-1500 SERIES 5

More heavy-duty and up to 30–40% faster than the Series 4 model.

FEATURES

- > 15' cutting width
- ➤ Heavy-duty drive system
- > Tandem walking axles
- Deck protection rings
- > Safety light kit

UPDATED

- Reinforced gearbox
- Increased blade tip speeds
- Increased ground clearance



The Schulte FLX-1510 flex arm allows the operator to travel on the road while the rotary mower cuts the ditch slope, improving visibility and safety.

OTHER CUTTERS AVAILABLE UP TO 42'



FARM SERIES

FX-318

Designed for farm and ranch cutting

- > 18' cutting width
- ➤ Narrow transport width of only 93"
- > Flex wing design contours to any terrain
- > Three cutting rotors with super suction blades



FARM SERIES GX-130 & GX-150 Economical cutting solution

- > 13' & 15' cutting widths
- ➤ Narrow transport width of only 93"
- Flex wing design contours to any terrain
- Three cutting rotors with super suction blades

ROTARY CUTTERS

NEW IRONCRAFT ROTARY CUTTERS

Handle weeds, grass, and brush with ease.

1200 SERIESStandard Duty

4' to 6' widths 15 to 65 HP Shear pin PTO

300 SERIES Medium Duty

5' and 6' widths 30 to 85 HP Slip clutch PTO

1600 SERIES

Heavy Duty

6' and 7' widths 45 to 100 HP Slip clutch PTO

1600 SERIES Dual Spindle

8' and 10' widths 3-point and pull type options

60 to 100 HP



NEW BRABER EQUIPMENT

ROUGH CUT & FINISHING MOWERS

3-Point Hitch Rotary Cutters

ROUGH CUT MOWERS

Standard Duty

48" to 72" widths Shear pin PTO 50 HP gearbox rating

ROUGH CUT MOWERS

Heavy Duty

72" to 84" widths
Slip clutch PTO
70 HP gearbox rating



FINISHING MOWERS Heavy Duty 48" to 96" widths

540 PTO 20 HP to 45 HP rating



Available in Saskatchewan & Manitoba only



SCHULTE ROCK REMOVAL



RS-320 JUMBO ROCK PICKER 2x capacity of an average picker

- ➤ Large 3.2 cubic yard hopper
- > Removes 2" to 28" surface rocks
- Durable grate eliminates jamming and lets soil sift through



TITAN ROCK PICKER

- Huge 5 cubic yard bucket
- 6.5 foot tall dump height for larger piles and truck loading
- Super wide 7' grate with wide or narrow spacing options



HIGH RISE 8000 ROCK PICKER

- Durable grate eliminates jamming and lets soil sift through
- Build larger stone piles or dump directly into tandem truck



GIANT 2500 ROCK PICKER Features a 60" picking width

- ➤ Picks 2" to 27" rocks
- ➤ Large 2.5 cubic yard hopper
- ➤ Durable T-iron grate with 1½" spacing



SMR-800 SKID STEER MULTI RAKE WINDROWER

- ▶ 6' and 8' sizes
- ➤ The perfect tool for your skid steer



SRW-1000 & SRW-1400 ROCK WINDROWERS

- Windrows 2" to 25" rocks into uniform rows
- ▶ 10' or 14' drum width
- Optional ditch gravel reclamation high speed sprocket

SNOW BLOWERS



SCHULTE RDX-117
117" 3-Point Hitch Snow Blower

Features a hydraulic chute and deflector and a rotating drum to eject snow out the side or top chute



SCHULTE SBX 87" Skid Steer Snow Blower

Includes mounting plate, harness, and hydraulic value block



SCHULTE SDX-102 & SDX-117

3-Point Hitch Snow Blowers

- > SDX-102 Model: 102" / 500 PTO
- ➤ SDX-117 Model: 117" / 1000 PTO gear-driven
- Heavily reinforced bottom auger ensures snow and ice are fed into the fan with ease
- ➤ 300° rotating chute mitigates chute freeze up
- > Double deflector design reduces snow blow back



SCHULTE FM-350 Mount your snowblower on

the front!

Moves PTO and 3PT from the back to the front for improved visibility and ergonomics

BRABER EQUIPMENT

3-Point Hitch Snow Blowers

- ➤ Sizes range from 60" to 88"
- > Cat I, three-point hitch
- > Heavy duty adjustable skid shoes
- Manual adjustable chute deflector
- > Removable side extensions
- > Removable telescoping hitch
- > 24" impeller with 5" paddles
- ➤ Manual 340° chute

OPTIONAL HYDRAULIC CHUTE ROTATION ON SOME MODELS



Available in Saskatchewan & Manitoba only

S.HOULE BOX SCRAPER

Level any surface from gravel roads to fields.



HLL Series Box Scraper

FEATURES

- > 8', 10', and 12' widths available
- > 30" blade height
- > 40 to 110 HP

OPTIONS

- > Left or right hand tilt
- Scarifying teeth
- Light kit
- GPS mast



NEW

ICON PULL GRADER

Level fields, grade roads, remove snow, and dig ditches with complete control.

FEATURES

- ➤ Three-way hydraulic operation to raise/lower, tilt, and blade swing
- ➤ 45° blade swing / 15° tilt
- Fold down box ends on blade
- > Rear steering
- ➤ 16' width
- Pintle swivel hitch
- Standard transport safety features



Available in Saskatchewan & Manitoba only

LEON LAND SCRAPERS

Ideal for landscaping, road building, and burying stones.

FEATURES

- ➤ 6.5, 10, 17, and 20 yards
- > Hydraulic ejection system
- > Ball steering
- Three piece cutting edge

8-WAY BLADE SCRAPERS

- 12' and 16' widths available
- > Hydraulic tilt angle and lift



Available in Alberta only

SOVEMA ROTOTILLERS

Designed for all types of terrain.

LASER SERIES

Side-Shift Tiller

40" to 56" widths

RBS SERIES

Side-Shift Tiller

RP SERIES

Fixed Tiller

64" to 80" widths 35 to 60 HP

RE SERIES

Fixed Tiller

80" to 88" widths 55 to 85 HP

RB SERIES

Fixed Tiller

60" widths

30 to 45 HP

60" to 64" widths 30 to 40 HP

RTX SERIES

Fixed Tiller

100" to 140" widths 80 to 180 HP

Available in Alberta only

FOR LANDSCAPING AND INDUSTRIAL APPLICATIONS



NEW

BRABER ROTOTILLERS

3-Point Hitch Rototillers

FEATURES

- ➤ 47" to 79" widths available
- ➤ 540 PTO
- ➤ 6.5" tillage depth
- > 20 to 50 HP
- > Six C-shaped tines per flange
- > Skid shoes for depth control



BRABER WOOD CHIPPERS

3-Point Hitch Wood Chippers

FEATURES

- ➤ 4" or 6" models available
- > 540 PTO / 18 to 45 HP
- ➤ Multi-positional discharge angle

Special hardened blades (1 fixed, 4 rotating)



Available in Saskatchewan & Manitoba only



AGI POST POUNDERS



RENEGADE & RENEGADE+
TRAILER MODEL

660 lbs hammer weight

Pounds posts up to 11'11" tall Renegade+ model pounds posts up to 13'8" tall with 720 lbs of hammer pressure



OUTLAW & OUTLAW+ 3PT SIDE MAST

660 lbs hammer weight

Pounds posts up to 11'11" tall Outlaw+ model pounds posts up to 13'8" tall with 720 lbs of hammer pressure



SHERIFF SKID STEER OR 3PT CENTRE MAST

660 lbs hammer weight

Pounds posts up to 11'3" tall
Centre mast configuration
improves centre of gravity and
stability of the unit
Shown with optional pilot auger



POST HUGGER

Standard on all models.
Helps align posts for added convenience and safety.



OPTIONAL PILOT AUGER

Drills all soil conditions and most rock obstructions up to 40".

KOENDERS SWATH ROLLERS

Pull Behind or Direct Mount

Made from heavy-duty poly to avoid rust and dents. The ribbed drum design packs and tucks swath to prevent bunching.





Available in Alberta only

BALE SPEARS 3-Point & Skid Steer Bale Spears Brand and models vary by province

SOVEMA HAY RAKES

Save time and fuel with a Cropmaster Hay Rake

FEATURES

- ➤ Available with 10, 12, and 14 wheels
- > Zinc-plated raking wheels
- ➤ Reinforced frame for extra durability
- Speed up drying time
- Spring loaded to adapt to the contours of the field
- > Ideal for uneven hay land





BRILLION SEEDERS



Pull type, skid steer, and 3-point hitch

- ➤ Ag Seeders, Landscape Seeders, and Till 'N Seed models available
- 6' to 12' cutting widths
- High capacity seed meters
- Large notched front roller
- Ensure precise metering and consistent depth of seed placement for proper germination







LEVEL WIND WIRE SPOOLER

Uses existing tractor hydraulics

Receiver mounts to tractor drawbar or front end loader

Optional 3PT hitch mount available



FERTILIZER SPREADERS

Sovema **Fertilizer Spreader**

Sovema 3-point hitch fertilizer spreaders feature a steel hopper and quickly spread fertilizer, sand, and salt.

Capacity: 1,250 lbs



hitch fertilizer and grass spreaders feature a heavy duty poly hopper and stainless steel insert.

Braber

Fertilizer

Spreader

Braber 3-point

Capacity: 1,160 lbs

BRABER ATV PULL MODEL Available in Saskatchewan & Manitoba only ALSO AVAILABLE



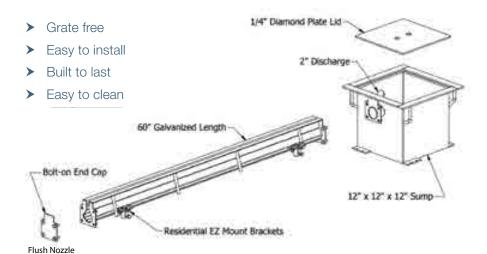
U-DRAIN FLOOR DRAIN

See the grate-free advantage.

NORSTAR U-DRAIN FLOOR DRAIN

Narrow down your search for ideal floor drainage

Permanently cemented into your structure, the U-Drain drainage system substitutes the traditional grate with a pre-engineered slotted-trench design system with an easily accessible sump. There's no need to remove or replace anything.



RESIDENTIAL

Applications include:

Home garages

Pools

Driveways

Walkways

COMMERCIALApplications include:

Farm shops

Heavy equipment shops

Parkades

Aircraft hangars

Equipment storage

Manufacturing facilities









Ideal for farm, industrial, automotive, and more!



FUEL LOCK

FUEL LOCK **PERSONAL**Secure fuel storage for personal use.

- ➤ Single user PIN entry
- Connect to new and existing pumps
- Automatic tank locking system
- ➤ Compatible with 120/240V pumps
- > Weatherproof enclosure
- > Upgrade to Fuel Lock Business anytime

FUEL LOCK BUSINESS

Secure, view, and track your fuel.

All features of Fuel Lock Personal plus:

- ➤ Daily, weekly or monthly usage reports
- Manage multiple employees and pieces of equipment
- ➤ Track employee usage and frequency
- > Get real-time notifications about fuel usage
- > Small to large farms with bulk fuel tanks







ENDURAPLAS DIESEL & DEF TANKS



Availability varies by province

DIESEL & DEF TANKS

Comes ready-to-use with a pump, gun, and auto shut-off nozzle.

- Available in 25, 50, 75, and 100 US gallon
- > Compact and narrow models available
- ➤ Flow rate of 10 GPM (diesel tanks) and 8 GPM (DEF tanks)
- DEF tanks are designed to safely handle and store corrosive diesel exhaust fluids



FUEL TANKS

MERIDIAN FUEL TANKS

Made for temperature extremes -40° to +80°

Meridian's ULC approved double wall containment tanks prevent costly leak and provide environmentally safe storage.

- > Sizes range from 2,300 L to 75,000 L
- > Skidded and non skidded options
- ➤ Agriculture and commercial designs
- ➤ Heavy gauge steel construction
- Fully equipped pump packages (20 to 40 GPM)
- ➤ Bottom fill systems (larger tanks)

AG DUTY TANK 2300L

505 imp gal / Double Wall Cradle

Skid, Fill Rite 701 pump, hose retractor, level site gauge, drip tube, leak detection gauge

AG DUTY TANK 4595L

1000 imp gal / 70/30 Split with Skid

Skid, Fill Rite 311 pump L with meter, level site gauges, (2) standard hose retractors with 8' posts, (2) drip tube, leak detection gauge

AG DUTY TANK 4600L

1000 imp gal

Skid, Fill Rite 311VL pump, standard hose retractor with 8' post, level site gauge, drip pot, leak detection gauge

HEAVY DUTY TANK 10,000L

2200 imp gal

Skid, Fill Rite 311 pump/meter package, standard hose retractor with 8' post, level site gauge, drip pot, leak detection gauge

WESTEEL FUEL TANKS

Transportable & Stationary Models

FLAT TOP ROAD-VAULT

Single Wall Slip Tanks

- ➤ Sizes range from 63 to 990 imp gal
- 99 imp gal and 150 imp gal farm diesel flat top tanks also available
- Mobile and convenient fuel storage

DOUBLE WALL CROSS-VAULT

Transport Canada/UN and ULC certified tank

- ➤ Sizes range from 950 L to 4,500 L
- Crossroads of a stationary tank and a slip tank



SINGLE WALL CRADLE TANK

ULC certified, safe, and secure storage for your fuel.

- ➤ Sizes range from 300 to 1,000 imp gallon
- Ground storage allows for faster transfer rates using fuel pumps
- Affordable and reliable fuel storage





BUFFER VALLEY PRODUCTS

Storage solutions for feed, fertilizer, and treated seed.



40 BUSHELPALLET BIN

Safely store leftover seed in an easy to move container.

- > 40 bu / 48 cubic feet
- ➤ 1 metric ton weight rating
- ➤ 49' W x 49' L x 51' H
- ➤ 15° hopper bottom slope with centre discharge
- > Snap-on friction-fit lid
- Eyelets for overhead lifting
- Weather and rodent resistant



40, 50 & 100 BUSHEL PALLET BINS

Versatile, portable storage of grain, feed, and fertilizer.

- ➤ 40 bu to 100 bu / 50 cubic feet to 120 cubic feet
- ➤ 1-2 metric ton weight rating
- Steep hopper slope for quick and easy unloading
- Tie down pockets
- Heavy duty steel stand
- UV resistant and rodent proof



100 & 150 BUSHEL HOPPER BINS

Stationary hopper bottom bins for livestock and grain producers.

- ➤ 100 bu / 120 cubic feet 12' tall on stand
- ➤ 150 bu / 180 cubic feet 16.5' tall on stand
- ➤ 55° hopper bottom slope
- Adjustable boot and slider
- Heavy duty bolted stand
- Weather and rodent resistant



SlowRelease

Liquid Nitrogen Foliar Fertilizers

- Provides an alternative nitrogen source while delivering supplemental plant nutrients throughout the growing season
- ➤ Low salt, UV-activated, and crop safe
- Sticks to the leaf and feeds the plant over a 30 day period
- ➤ Applied as a foliar and mixes readily with liquid fertilizers and most herbicides
- ➤ Multiple blends available depending on crop type and nutrient deficiencies in the field



Wheat treated with SlowRelease and ACF-SR

SlowRelease Health

Plant Health Products

- ➤ Combines the advantage of slow release nitrogen with the disease suppression of chloride
- ➤ Acts as a fungicide replacement with an added nutrient package
- > Ideal for cereals, canola, and legumes
- ➤ Applied as a foliar and mixes readily with liquid fertilizers and most herbicides and fungicides



Canola treated with SlowRelease, Micronutrients, and ACF-SR

Micronutrients

Readily available source of vital micronutrients

- ➤ Use for increased fertility or when micronutrient deficiencies occur in the field
- ➤ Can be added to any SlowRelease product



Sticks to the leaf and feeds the plant for up to 30 days

Humic Products

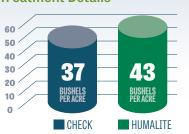
High-grade humalite sourced from Hanna, Alberta



Hard Red Spring Wheat - Chamberlain, SK

Planting & Treatment Details

- Granular humalite applied in-furrow at 40 lbs per acre
- ➤ 100 lbs 46-0-0
- > 30 lbs 11-52-0
- ➤ 6 bu/acre increase when compared to control field





Granular Humalite

64% Humic Acid | 3.04% Fulvic Acid

- Made with pure, raw humalite directly from the source to ensure the highest quality product for the best possible results
- Large, course granules allow for easy handling
- ➤ Canadian-sourced and certified organic
- ➤ Ideal for broadcast or in-furrow applications
- > Spreader, floater, and air compatible

Benefits of Humalite

- ➤ High water retention for effective drought mitigation
- > Increased nutrient uptake
- Accelerated crop residue breakdown
- ➤ Enhanced microbial activity
- Improved soil structure and high carbon levels
- > Reduced hardpan
- ➤ Gain back poor producing acres from salinity or alkali
- Flexible application any time of the year

www.topkrop.ca 306.518.7691



AdvancedAg ACF-SR

Function-focused bacteria to enhance soil and plant health

- > Enhances root growth and development
- ➤ 100% organic, non-toxic, chemical and pathogen free
- Can be applied in-furrow or used as a foliar
- ➤ ACF-SR is also used in small scale applications (lawn health and restoration, greenhouse applications, and golf course and turf operations)

Key Bacteria Functions

- > Fixing nitrogen from the atmosphere
- Solubilizing essential nutrients, such as phosphorus and potassium
- ➤ Producing plant growth hormones





Customer Testimonial

"I am thrilled that I now have an established, aggressive root system that thrives with very little moisture.

For the first time in 25 years I will be able to bale hay from the pasture to feed my cattle. I cannot recommend this product enough. It truly did make a difference!"

- Delar Cattle





Behnke 53' semi sprayer trailers are available in spring or air ride suspensions. These sprayer trailers are engineered to handle the load of today's largest sprayers plus haul tanks on the upper deck.

Behnke 53' Tri-Axle Sprayer Trailer

Load up Your Tanks and Your Sprayer

- 13' 5th wheel equipped with winch track and sliding winches
- (3) 25,000 lb air brake axles
- 255/70R22.5 Tires
- · Air ride suspension with dump valve
- · Multi use beavertail and ramps
- Flip up side running boards

- Removable front wheel chocks with under-slung storage hangers
- 13' upper deck
- · Treated wood deck
- · LED and strobe lights
- Water tank available





9.5 x 53' Air Ramp Equipment Trailer

(3) 25,000 lb Air Brake/Air Ride Axles

- T1 100 KSI main frame
- (3) 25,000 lb axles
- 255 / 70R22.5 tires
- · Air ride with dump valve and pressure gauge
- 12" center 4" I-beam cross members
- · Air operated front lift for lower to upper deck
- · Rear ramps air actuated for easy loading
- Double break beavertail
- Apitong decking
- Flip out over width clearance lights



Flaman ST series of Agriculture Sprayer Trailers have been custom designed in-house with safety, speed, and ease of use in mind. Built on a 53' Behnke transport trailer, these multi-purpose units are loaded with features to increase efficiency and reduce downtime.

Flaman ST Series 53' Sprayer Trailer

Safety, Speed, Storage, and Convenience to Go

- Triple axle
- 80,000 lb GVWR
- 22.5 tires
- Air ride suspension
- · Lightweight Apitong hardwood decking
- Crossmembers on 12" centres
- · Dual 2 speed jacks
- Deck space for extra storage
- Tote cage
- · Stowable stairs and grating tread
- · Fertilizer grade water tanks
- Chembine Hot-Tank (available on ST-9200)



TRAILTECH Combine Trailer

The Professional Choice for Combine Trailers

- . Heavy duty flip up sides extend to 13'
- 12" x I-Beam
- Tandem or triple axle option
- 20,000 lb axles with air brakes
- · Torque tube 5th wheel

Pintle Equipment Trailer

Big trailers for big jobs!

- 9.5' wide by 31' long deck
- 6' rear air ramps
- (3) 25,000 lb air brake axles
- 235/75R17.5 tires
- Low arc spring suspension
- · Air bag tilt with air lock on the tilt deck
- T-1 main frame
- Oak decking
- · 2 speed landing gear

SPECIAL ORDER
Trailtech Header Transports
Easily transport and store your header

Brand selection may vary by province.

FLAT DECK TRAILERS



CELR270

Construction / Commercial Series

CELR270 18' & 20'

- 6" channel main frame
- (2) 7,000 lb spring axles
- Protected LED lights and wiring
- Teardrop fenders / slide in ramps
- 8,000 lb drop foot jack

H370GN

- 24' deck with beavertail on flip up centre
- 5' beavertail with full width tech ramps
- (3) 7,000 lb rubber ride axles
- Electric braking
- · Curb weight: 6,575 lb

TrailtechFlat Deck Trailers





Premier Series

L270 DT - 20'

- 18' deck + 2' dovetail
- (2) 7,000 lb torsion axles
- · Adjustable ball coupler/pintle
- Curb weight: 3,026 lb

L270T - 20'

- 16' tilt + 4' stationary
- (2) 7,000 lb torsion axles
- Electric braking
- Curb weight: 3,173 lb

Industrial Series – Market's Strongest Frame







TANDEM DUAL

Gooseneck Flat Decks

Available in Axle Capacities from (2) 7000lb to (3) 12,000lb Axles and lengths from 20' to 53'

 5' dove with spring-assisted, full width max ramps, floating ramp hinges make for a smooth transition from ramp to dove **Diamond C**Flat Deck Trailers



Manufactured I-Beam Frame

- · Low profile design
- 16' cushion tilt with lockout
- · A-frame tool box
- 12K jack
- (3) 7,000 lb torsion axles



- I-Beam frame for low profile design
- (2) 7,000 lb or (3) 7,000 lb axle configurations
- A-frame tool box
- 12K jack





20' Highboy Equipment Trailer

- (2) 7,000 lb E-Z lube axles
- · 6' aluminum ramps
- · 7k drop leg jack
- · Rub rail and stake pockets / LED lights



SOUTHLAND

16' Steel Car Hauler

- (2) 35,00 lb axles
- 16' deck and 82" deck width
- NEW heavy duty fenders
- 5" HSS tube main frame



Frame Tool

Hydraulic Trailers



DIAMOND C

Hydraulic Tail

Never manually lower ramps again!

- 12' powertail with auto lock
- Axle configurations: (2) 10,000 lb, (3) 10,000 lb, (2) 12,000 lb or (2) 15,000 lb
- Available lengths: 30', 32', 35', 38', 40'
- · Remote control



DIAMOND C 22' Tilt DET207

22 TIIL DE 1207

- Versatile Deck-Over Tilt
- Gooseneck or pintle
- (2) 7,000 lb Axles
- 20' deck / 2' dovetail
- Torflex suspension
- · Hydraulic and power tilt



TRAILTECH

Multi-Deck MD270

Multi-Deck get 4 Trailers in 1!

- Gooseneck or pintle
- (2) 7.000 lb axles
- 20' deck / 2' dovetail
- Torflex suspension
- Hydraulic and power tilt

DUMP TRAILERS

Diamond C Dump Trailers



MDT 12

14' Diamond C Dump

I PT 14

LPT 14

- · I-Beam main frame
- Front mount 3 stage telescopic hoist
- · 3-way tailgate
- · E-Z lube axles
- (2) 7,000 lb axles
- 24" high sides
- 10 gauge wall and slides with 4" stiffener
- · HD fenders
- Roll tarp

· Full bead blast, zinc rich primer, and powder coat paint

LPT 16 16¹ Diamond C Dump

· Front mount 3 stage telescopic hoist

Diamond C's I-Beam main frame is lighter and stronger than traditional mild beam.

LPT 16

- · 3-way tailgate
- · E-Z lube axles
- (3) 7.000 lb axles
- · 24" high sides
- . 10 gauge wall and slides with 4" stiffeners
- HD fenders
- Roll tarp
- · Full bead blast, zinc rich primer, and powder coat paint

12' Diamond C Dump • I-Beam main frame

- Front mount 3 stage telescopic hoist
- · 3-way tailgate

MDT 12

- E-Z lube axles
- (2) 6,000 lb axles
- 24" high sides
- 12 gauge wall and slides
- · HD fenders
- Roll tarp
- Full bead blast, zinc rich primer, and powder coat paint

Trailtech Dump Trailers

Dump Trailers

- 10 ton Champion hoist
- Tarp
- · All tubing frame
- · HD fenders
- · Complete wiring harness
- · Available in 12 to 14 tags
- 16' goosenecks



Trailtech Tuffguard comes in several options for dump trailers. Save your money and protect only what is needed with strategic coverage on the chassis, fenders, and the front of the box.

16' GOOSENECK DUMP



- 6" rectangular tube main frame
- 10 ton Champion scissor hoist
- Lockable aluminum toolbox with 10 amp 110V built in charger
- HD aluminum slide out ramps
- 3 way tailgate with locks on each door with spring loaded door tie backs
- 12,000 lb drop leg jack
- · Adjustable ball coupler

14' Southland Dump

- (2) 8,000 lb axles
- 6" rectangular tube main frame
- 10 ton Champion scissor hoist
- · Lockable aluminum toolbox with 10 amp 110V built in charger
- · Load range F rated tires
- 12K hydraulic front jack
- 7 gauge floor with 10 gauge sides
- 3 way tailgate with locks on each door with spring loaded door tie backs
- HD aluminum slide out ramps

Southland **Dump Trailers**

SL714 - 14K



SL610 - 10K 10' Southland Dump

- 6" rectangular tube construction
- · Scissor hoist lift
- (2) 5,200 lb spring axles
- 12 gauge bed with 14 gauge sides
- · Barn door style
- · Galvanized formed slide in loading ramps



SL714 - 14K 14' Southland Dump

- 6" rectangular tube main frame
- 9 ton Champion scissor hoist
- . Lockable alum tool box with 4 amp 110V built in charger
- · Galvanized formed loading slide in ramps

• (2) 7,000 lb spring axles

Brand selection may vary by province.

ENCLOSED TRAILERS



CROSS TRAILERS 24' Auto Hauler

Heavy Duty Rear Ramp Door

- Rectangular tube construction main frame, wall posts, and roof bows
- (2) 5,200 lb Dexter axles
- · Available in various lengths and heights

CROSS 7x14 Cargo Trailer 7' Interior Height for UTVs

- Rectangular tube construction main frame, wall posts, and roof bows
- 3/4" floor and 3/8" side walls
- · RV sideman door
- Drop ramp with flip over extension
- Available in various lengths

Work or play! We can help you find the perfect trailer.



Xpress Aluminum Trailers are ideal for homeowners, as well as landscapers or those needing a light-weight option without losing out on quality.

ALCOM Xpress Series Cargo All Aluminum Frame and Rims

Features:

- 6' x 12' + V-nose
- Rear double door or ramp
- 16" wall studs
- 24" roof and floor studs
- Spring suspension
- LED lights
- Chrome trim package
- Interior lighting wth switch
- · Water resistant walls and flooring
- 24" checker plate front guard

Options:

- · Additional height available
- Upper and lower cabinets
- Extra tie downs
- · Recessed E-track
- Motorcycle packages
- · Ladder racks
- · Custom flooring available
- Finished interior packages



XR SERIES

Cargo Trailers

A Trailer That Gets The Job Done

- HSS structural tubing main frames
- HSS structural tubing uprights
- · Rivet-less aluminum exterior
- Exterior bonded with "VHB" two sided tape
- Aluminum rims
- · LED tail lights
- 24" checker plate front
- Torsion axles
- · Various colours available

CARGO BOX	AXLE
6' x 14' XR Cargo	(2) 3,500 lb
7' x 14' XR Cargo	(2) 3,500 lb
7' x 14' XR Cargo Sport	(2) 3,500 lb
7' x 16' XR Cargo	(2) 3,500 lb
8' x 16' XR Cargo	(2) 6,000 lb
8' x 26' XR Cargo*	(2) 6,000 lb
Length includes 2' of V-nose for XR Series 4' V-nose with ramp door	





MODEL SHOWN: 6' X 14' WITH V-NOSE

LT SERIES

Cargo Trailers

Great Economy-Priced Trailer

- HSS structural tubing main frames
- 030 Rivet-less aluminum exterior
- 3/8" Plywood interior walls
- 5/8" Plywood floor
- · Enclosed wiring
- Galvanized hardware
- Aluminum molding top / bottom
- · Rubber mounted lighting
- 12" checker plate front
- · Rivet-less smooth sides
- Aluminum fenders
- Drop spring axles
- · Bias ply tires

CARGO BOX	AXLE
5' x 10' LT	(1) 2,900 lb
5' x 12' LT	(1) 2,900 lb
6' x 12' LT	(1) 2,900 lb
6' x 12' LT	(2) 3,500 lb
6' x 14' LT	(2) 3,500 lb
6' x 14' LT	(2) 3,500 lb
7' x 14' LT	(2) 3,500 lb
7' x 16' LT	(2) 3,500 lb
7' x 18' LT	(2) 3,500 lb
7.5' x 16' LT	(2) 3,500 lb
7.5' x 18' LT	(2) 3,500 lb
7.5' x 20' LT	(2) 3,500 lb
8' x 16' LT	(2) 3,500 lb
8' x 18' LT	(2) 3,500 lb
8' x 22' LT	(2) 5,200 lb
8' x 26' LT	(2) 5,200 lb



CJAY V-Nose Premium Cargo Trailer

- 7' x 14' + 2' V-nose
- Tandem 3,500 lb torsion axles
- · Integrated frame
- 83" interior height
- One piece aluminum roof
- Protected wiring
- 24" high aluminum checker plate rock guard



TRCRDLX714TA

RC TRAILERS Flat Top V-Nose Cargo Trailer

- 7' x 14' flat top V-nose cargo trailer
- Tandem 3.500 lb spring axles
- · Finished interior
- · Inverted stone guard
- Wedge front construction

CJAY V-Nose Cargo Trailer

- 7' x 16' V-nose trailer
- Tandem 3,500 lb torsion axles
- Rubberized automotive style undercoating
- One piece aluminum roof
- Heavy duty ramp door
- · Protected wiring
- · Integrated frame



- 8.5' x 21' round top car and toy hauler
- · Front and rear ramp door
- 78" interior height

RC TRAILERS

- Finished interior
- · 2 side doors for fueling
- · Beavertail for easy loading

Horse & Stock Trailers



SUNDOWNER TRAILERS **Super Sport Horse Trailers**

- · Gooseneck and bumper pull available
- 39" stall width
- · Padded airflow head and shoulder dividers
- · All aluminum construction

Don't see what you need?

We take custom factory orders.

Contact your nearest Flaman for more information.

SPECIALTY TRAILERS



CROSS

8.5 x 24 Cross Office Trailer

Do you need on site space for your crew?

- (2) 5,200 lb torsion axles
- 36" x 76" RV entry side door
- Plywood walls and drymax
- · Seamless white vnyl roof
- Insulated floor package
- · Insulated walls

- · Interior dome lights
- 35,000 BTU furnace package
- Thermostat, CO2 detector, fire extinguisher
- · 2' aluminum cabinet
- · Stand-up closet with shelf and rod



ATC

Aluminum Car Hauler

Lots of customizable options including:

- Cabinets
- · Aluminum rims
- 12 volt lighting
- · Premium escape door

ATC Aluminum Stackers Available in 20' to 53' lengths

- Tag and gooseneck style hitches
- Tandem and tri-axle configurations
- · With low profile tilting lift
- · Premium escape door
- · Full interior package



Call us for pricing and available options!



SLED TRAILERS

Royal XR Series Sled Trailers



XR SERIES 3 Place Highboy Sled Trailer

- 8' wide standard highboy
- (2) 3,500 lb axles
- · Aluminum interior and mez deck flooring
- 16' + 4' V-nose

XR SERIES 4 Place Highboy Sled Trailer

- 8' wide standard highboy
- (2) 6,000 lb axles
- · Aluminum interior and mez deck flooring
- 22' + 4' V-nose

Royal LT Series Sled Trailers



LT SERIES 3 Place Lowboy Sled Trailer

- (2) 3,500 lb axles
- 16' straight wall + 4' V-nose
- · Mez deck flooring
- 86" interior height
- · Front and rear ramps



LT SERIES 4 Place Highboy Sled Trailer

- (2) 5,200 lb axles
- 22' straight wall +4' V-nose
- · Mez deck flooring
- · 86" interior height
- Front and rear ramps

UTILITY TRAILERS



ALUMA A8810 ATV

• 13" Tires

· Aluminum frame and floor

Bed size: 88" x 126.75"2,200 lb torsion axle

· Curb weight: 525 lb



- Aluminum frame and floor
- Bed size: 81" x 145"
- · Aluminum fenders with guard
- 3,000 lb rubber torsion axle

ALUMA 548 Utility

- 54" x 96"
- 2,200 lb torsion axle
- Aluminum frame and floor
- Aluminum fenders



ALUMA UTV – 12'

- 3,000 lb torsion axle
- · Curb weight: 760 lb
- Bed size: 71" x 150" & 57" ramp
- 24" aluminum shield with storage box

6' X 10' MODEL SHOWN

We carry a wide variety and models of utility trailers to help you get the job done!



LEGEND 7x12 Utility trailer

- 3,500 lb torsion Axle
- Integrated F-channel frame
- 48" fold in, removable bi-fold gate
- · Stake pockets
- LED lighting
- Also available: 7' x 14'

TRAILTECH BD2-12 Utility Trailer

- 3,500 lb spring axle
- · Salt shield
- One piece steel slide-in ramps
- · Stake pockets
- · LED lighting
- · Ski tie-down bars
- Also available: 16' and 22'

OASIS Utility Trailer

- . 2,990 lb spring axle
- Swing-up jack
- 3" channel frame
- Slide-in ramps
- Fir plank decking
- Also available: 6' x 12' and 6' x 14'



Tillage Equipment Rentals



Kinze Mach Till High Speed Discs Ideal for trash management and seed bed preparation!



Wishek Discs - 8' to 36'
The heaviest disc on the market!

- > 13 HP per foot of disc required
- Most effective way to break up land or improve drainage

▶▶▶ Rental equipment may vary depending on dealer location.

Grain Moving Equipment Rentals



VRX Grain Vac
Move up to 5000 BU/HR!



Grain Extractor



Batco 35' Conveyor



Batco 1515 14' Transfer Auger



Grain Bagger

Tillage Equipment Rentals



Brillion Disc Ripper

Rugged tillage implement that can handle the stresses of deep ripping in hard, compacted soil.



Riteway Land Rollers

Convenient narrow transport

- > Great for many applications like pulse crops or hay land
- Increase germination every seed has good contact with the soil
- Smooths fields for straight cutting



Schulte 36' DHX Disc Harrow

Handle all the tillage and residue management on your farm.



Riteway Heavy Harrows

Riteway Harrows are durable, reliable, and efficient.

Earth Moving Equipment Rentals



12' Pull Blade



Landscraper

Ideal for landscaping, road building and burying stones.



Box Scraper

Hay & Livestock Equipment Rentals



Haukaas Bale Carts

Move up to 1000 bales/day!

- Gentle on bales and the hayfield
- Quickly gather bales and place in semitrailer-sized groups



Post Pounders

Fencing made easier

- No tractor needed / easy operation
- > Self-contained with a 13 HP Honda motor
- > For building new fences or making repairs

▶▶▶ Rental equipment may vary depending on dealer location.



Sovema 12 or 14 Wheel Hay Rake

Decrease drying time, increase productivity



Jiffy Hay Float

Level your pasture and hay land



Wire Roller

Optional grain bag roller attachment now available



TPH BRILLION 10'
Grass Seeder

The most accurate way to seed grass

Landscape Equipment Rentals



Schulte Rough Cut Mowers

Tough and dependable

- Great for mowing crop residue, pastures, weeds or roadsides
- Ultra narrow transport width for added safety
- Designed to work in the toughest terrain



Schulte Rock Pickers

Build larger stone piles

- Pick rocks faster
- Good for spot picking in fields
- Tough and dependable

Schulte SRW1400 Rock Rake

Available only in the Yorkton, Moosomin, and Swan River region

Construction Rentals



SKID STEERS



MINI EXCAVATORS



SCISSOR LIFTS

Snow Blades

Snow Blowers

Snow Buckets

Trenchers







HEATERS



CONCRETE TOOLS

We rent quality HILTI tools at Flaman for all your hammer drilling and jack hammering needs.

WE RENT:

Skid Steers Mini Excavators Scissor Lifts Telehandlers Heaters Concrete tools

Auger Bits 6"- 30" Hyd Auger Drives

Auger Extensions Frost Bits

Hyd Jack Hammers

Sweepers Tree Scoops **Bale Spears**

Pallet Forks Brooms

Grapple Forks

Buckets Tooth & Smooth

Yorkton, SK **306.994.0654** | Moosomin, SK **306.802.4808** | Swan River, MB **204.400.5621**

TRAILER

RENTALS



14' DUMP SHUWN 10' - 14' SIZES AVAILABLE

Need to haul dirt, snow or debris?

The two-way tailgate features a rear double door and spreader gate, allowing for fast, controlled loading. Rent one of our 10', 14', and 16' tandem axle dump trailers today.

Dump Trailers

8' Hydraulic Dump Trailer 10' Tandem Dump Trailer 12' Tandem Dump Trailer 14' Hydraulic Dump Trailer

16' Gooseneck Hydraulic Dump Trailer



These trailers tilt for easy loading.

Tilt Deck Flatdeck Trailers	
6'X12' Utility Trailer Tilt	
16' TiltTrailer	
18' TiltTrailer	
20' Tilt Trailer	
20' Lowboy Tilt Trailer with Winch	
20' H270 Highboy Tilt Trailer with Winch	

24' GOOSENECK FLATDECK SHOWN 20' - 30' SIZES AVAILABLE

Great for general farm, hotshot or long haul trucking.

We have 20' to 30' trailers available with capacity up to 20,000 lb.

Highboy Flatdeck Trailers

18' H-260 Flatdeck Trailer
20' H-270 Flatdeck Trailer
20' H270 Tilt Trailer with Winch
20'+5' H-270 Flatdeck Trailer
25'+5' H-270 Flatdeck Trailer
26'+5' TD Pintle Flatdeck Trailer
30'+5' TD215 Pintle Flatdeck Trailer

Gooseneck Flatdeck Trailers

26'+5' TD 210 Gooseneck Highboy Trailer 30'+5' TD 210 Gooseneck Highboy Trailer 30'+5' TD 215 Gooseneck Highboy Trailer 36' Tri-Axle Gooseneck Highboy Trailer



Lowboy Flatdeck Trailers

16' Lowboy Flatdeck Trailer 18' Lowboy Flatdeck Trailer 20' Lowboy Flatdeck Trailer

Prices subject to change without notice. Sizes may vary upon location, call your local Flaman dealer for available sizes.

JOIN OUR TEAM!
Looking to expand
your business?

Join our growing team of rental dealers in Western Canada. You can expect a supportive network of like-minded business people to help you grow your business and be successful. Last year we rented equipment to over **40,000 customers** in farming, oilfield, construction and more. Investment in equipment is required. Proudly serving Western Canada since 1959.

Sizes vary upon location.

Call your local Flaman dealer for the available sizes.



Do you have leaves and branches to haul to the landfill?

Our utility trailers are perfect for the job.

Utility Trailers 2-Place Ski-doo Highboy 4'X8' Utility Trailer (Has sides) 6'x10' Utility with Sides 6'X12' Tilt Deck



Haul your cattle or horses in one of our easy pulling stock trailers.

We have 15' to 24' trailers available.

Horse & Stock Trailers	
10' 2-Horse Trailer	
14' 2-Horse Trailer	
15' 2-Horse Trailer	
16' Stock Trailer	
20' Stock Gooseneck Trailer	
24' Stock Gooseneck Trailer	



7'X16' WITH V-NOSE ENCLOSED SHOWN

Moving? Need some temporary, mobile storage?

Various sizes of cargo trailers available Ramp or barn door options

Utility Trailers
8' Enclosed Trailer
10' Enclosed Trailer
12' Enclosed Trailer
14' Enclosed Trailer
16' Enclosed Trailer
18' Enclosed Trailer
20' Enclosed Trailer
22'+4' Enclosed Trailer
24' Enclosed Carhauler Trailer



Ground level loading makes loading and unloading a breeze.

AirTow Trailer

AirTow 14' 10k Capacity

Prices subject to change without notice. Sizes may vary upon location, call your local Flaman dealer for available sizes.



Alberta - Call Ken

587.206.8359

Saskatchewan & Manitoba - Call Cole

306.700.3823



<u>FLAMAN</u>

High Level **Store Locations** Saskatchewan **Alberta** Prince Albert 306.400.3361 35 Fairview 780.900.4710 306.700.3823 Saskatoon 587.206.8359 Nisku Yorkton 306.994.0654 Edmonton N. 587.206.8179 Southey 306.993.9688 **Peace River** Medicine Hat 587.206.8163 **Swift Current Fairview** 844.966.0962 Lethbridge 587.800.7921 Moosomin 306.802.4808 Manitoba High Prairie Swan River 204.400.5621 63 43 Smoky Lake 16 **Edmonton** Lloydminster Nisku Jasper 16 **Prince Albert** North Battleford 2 Red Deer Saskatoon Calgary Banff [1] **Yorkton** Southey 17 Regina Medicine Hat Maple Creek Swift Current Lethbridge Moosomin Assiniboia Store Location Sales & Rentals Rental Dealer

Location

Franchise
Opportunities

Rentals



Rental Dealer Locations

Peace Country

Dawson Creek	250.219.2034
Falher	780.837.6105
Grande Prairie	1.800.390.6924
High Level & La Crete	780.926.6468
High Prairie	780.523.1405

Southern Alberta

Acadia Valley	403.664.8296
Cardston	403.653.4495
Foremost	403.867.2436
Fort Macleod	403.915.3499
Milk River	403.647.3790
Taber	403.315.3694

Central Alberta

Atmore/Grassland	780.212.7931
Barrhead	780.674.2146
Bon Accord/Morinville	780.921.3002
Carstairs	403.337.0009
Daysland	780.374.3786
Evansburg	780.727.2149
Fort Saskatchewan	780.998.2058
Lloydminster	780.870.8900
Ponoka	403.783.6866
Red Deer County	403.302.4737
Rimbey	403.843.3030
Ryley	780.446.2684
Smoky Lake	780.656.3881
Stettler	403.742.5300
Stony Plain	780.963.2078
Sundre	403.638.4930
Thorhild	780.398.3944
Three Hills	403.443.5770
Vegreville	587.280.2474
Westlock	780.349.3223

Saskatchewan

06.642.4621
06.563.6426
06.256.2300
06.378.7804
06.421.0280
06.460.9650
06.682.2574
80.870.8900
06.662.2262
06.442.7400
06.297.1400
06.773.8890
06.228.2172
06.843.8275
06.554.2511
06.783.1689

Manitoba

Austin	204.637.2515
Brandon	204.728.4554
Crystal City	204.825.0170
Dauphin	204.638.4401
Melita	204.522.3202
Neepawa	204.476.2348
Portage la Prairie	204.857.8764
Reston	204.877.3729
Russell	204.773.2268
Virden	204.748.2283

Montana

Conrad, MT	406.467.2901
Helena, MT	406.449.1269
Power, MT	406.467.2901



www.flamanrentals.com







ALBERTA

Edmonton N. 587.206.8179 8910 Yellowhead Trail

587.206.8163 3377 Gershaw Dr SW

Medicine Hat

Edmonton S. 587.206.8359

2310 Sparrow Dr. (Nisku)

Fairview 780.900.4710 10917 92nd Ave

(Peace Country)

Lethbridge 587.800.7921 16 Broxburn Boulevard

SASKATCHEWAN

Prince Albert 306.400.3361 Hwy #2 South

Saskatoon **306.700.3823** Hwy #16 & 71st St

Swift Current 844.966.0962 2500 South Service Rd W Hwy #16 East

Yorkton

306.994.0654

Moosomin 306.802.4808 Hwy #1 West

Southey

306.993.9688 Hwy #6

MANITOBA

Swan River 204.400.5621 Hwy #83A

GRAIN SYSTEMS

Alberta

SK & MB

587.206.8359

587.206.8356

Pre-Owned & Clearance www.flamanagriculture.com/inventory Shop online on your own time.

www.flaman.com